CEILING&WALL SYSTEMS

Between us, ideas become reality™

WOODWORKS[®] Channeled Ceiling Panels and Planks

Wall Planks

1

- Choice of Natural Variations[™] real wood veneer or new Images[™] high quality printed visuals
 - Create a continuous ceiling or a cloud
 - Create a ceiling-to-wall transition
 - Acoustical backing improves sound quality
 - Shorter lead times and lower cost than custom millwork
 - Class A fire performance
 - California Air Resource Board (CARB) compliant



WOODWORKS[®] Channeled – Natural Variations™

Tegular and Vector[®] Panels and Ceiling and Wall Planks





On the cover: WoodWorks® Channeled Ceilings and Walls 6" x 8' with W8 perforation in Natural Variations Light Cherry finish; West Seneca High School, West Seneca, NY

Veneer Selection

Due to printing limitations, shade may vary from actual product.





In addition to these standard options, there are more veneers and sizes available as custom options. Contact the Armstrong Architectural Specialties Project management team for details at 1 877 ARMSTRONG and select prompts 1-1-4.

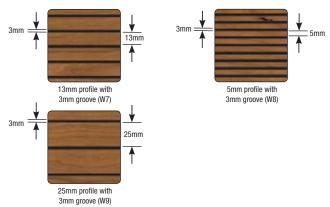
Additional Attributes of Natural Variations Finishes

- Choice of popular Natural Variations real wood veneers
 - FSC[®] chain of custody (CoC) certified WoodWorks products represent responsible production and consumption practices from the forest to the consumer
 - 100% Biobased content per USDA BioPreferred[®] Products program (preferred for government projects)
 - BioAcoustic[™] infill panels can enhance acoustics and contribute to LEED[®] credits
 - For custom veneers, stains, and sizes, contact the Armstrong Architectural Specialties project management team at 1 877 ARMSTRONG and select prompts 1-1-4



Inset: WoodWorks Channeled Vector 2' x 2' Natural Variations Light Cherry; Acoustics Incorporated, Charlotte, NC

Perforation Options (Actual 1:2 scale shown)



On the cover: WoodWorks Channeled Tegular Clouds with W9 perforation in Natural Variations Maple and Light Cherry on Suprafine® suspension system in Pewter Luster with Axiom® Knife Edge® trim in Pewter Luster; Lancaster County Bible Church, Manheim, PA

WOODWORKS[®] Channeled – Natural Variations[™] Tegular and Vector[®] Panels and

Ceiling and Wall Planks

				Colors and F	
				NV Maple (NMP) NV Light Cherry (NLC) NV Dark Cherry (NDC)	13mm profile with 3mm groove (W7) 5mm profile with 3mm groove (W8) 25mm profile with 3mm groove (W9)
Tegular and V	ector Visual Sele	ection		Performance	Selection Dots represent highest level of acoustical performance
Edge Profile	ltem Number ◆	Dimensions Nominal W x L x H		Acoustics NRC	Fire Rating
FSC®-certified W00	DWORKS Channeled Tegu	lar Perforated with Acoustica	l Fleece		
9/16" Tegular	5904W7	2' x 2' x 3/4"		0.75, 0.80 ⁺	Class A
<u>le</u>	5904W8	2' x 2' x 3/4"		0.75, 0.80*	Class A
	5904W9	2' x 2' x 3/4"		0.65, 0.65†	Class A
FSC-certified WOOD	WORKS Channeled Vecto	r Perforated with Acoustical F	leece		
1/4" Reveal with 15/16" Vector	5903W7	2' x 2' x 3/4"		0.75, 0.80 [†]	Class A
	5903W8	2' x 2' x 3/4"		0.80, 0.85†	Class A
		·····			Class A
	5903W9	2' x 2' x 3/4"		0.65, 0.65 [†]	0100071
 When specifying or orde NRC when installed with 	5903W9	e-letter color suffix (e.g., 5904W7 <u>N M P</u>))	•	
When specifying or orde NRC when installed with NOTE: For veneers and s Suspension Systems 15/16"	5903W9 rring, include the appropriate three a acoustical infill (item 8200100 or sizes available as special order, ca s 9/16"	e-letter color suffix (e.g., 5904W7 <u>N M P)</u> r 5479).)	•	
When specifying or orde NRC when installed with NOTE: For veneers and s Suspension Systems 15/16" Vector	5903W9	e-letter color suffix (e.g., 5904W7 <u>N M P</u>) r 5479). all Architectural Specialties at 1 877 ARM	STRONG and select of	• otions 1-1-4	
When specifying or orde NRC when installed with NOTE: For veneers and s Suspension Systems 15/16" Vector Prelude®	5903W9 rring, include the appropriate three a acoustical infill (item 8200100 or sizes available as special order, ca s 9/16" Tegular Inter	e-letter color suffix (e.g., 5904W7 <u>N M P)</u> r 5479).	STRONG and select of	otions 1-1-4	Trimlok® Screw-Slot
When specifying or orde NRC when installed with NOTE: For veneers and s Suspension Systems 15/16" Vector Prelude® Prelude and Suprafine are a	5903W9 rring, include the appropriate three a acoustical infill (item 8200100 or sizes available as special order, ca s 9/16" Tegular Inter	e-letter color suffix (e.g., 5904W7 <u>N M P</u>). r 5479). all Architectural Specialties at 1 877 ARM for the suspension systems are available.	STRONG and select op	otions 1-1-4	Trimlok® Screw-Slot e as special order.
When specifying or orde NRC when installed with NOTE: For veneers and s Suspension Systems 15/16" Vector Prelude® Prelude and Suprafine are a	5903W9 rring, include the appropriate three a acoustical infill (item 8200100 or sizes available as special order, can s 9/16" Tegular Inter available in many standard colors.	e-letter color suffix (e.g., 5904W7 <u>N M P</u>). r 5479). all Architectural Specialties at 1 877 ARM for the suspension systems are available.	STRONG and select op	otions 1-1-4	Trimlok® Screw-Slot as special order.
 When specifying or orde NRC when installed with NOTE: For veneers and s Suspension Systems 15/16" Prelude® Prelude® Prelude and Suprafine are a Ceiling Plank Edge Profile 	5903W9 rring, include the appropriate three a acoustical infill (item 8200100 or sizes available as special order, ca s 9/16" Tegular Inter available in many standard colors. Visual Selection Item Number •	e-letter color suffix (e.g., 5904W7 N M P r 5479). all Architectural Specialties at 1 877 ARM lude [®] Silhouette [®] Bolt-Slot . All other suspension systems are availa Dimensions	STRONG and select of Sonata® ble in standard White	otions 1-1-4 Suprafine® only. Other colors available Performance Acoustics NRC	Trimlok® Screw-Slot e as special order. Selection Dots represent highest level of acoustical performance Fire
 When specifying or orde NRC when installed with NOTE: For veneers and s Suspension Systems 15/16" Prelude® Prelude® Prelude and Suprafine are a Ceiling Plank Edge Profile 	5903W9 rring, include the appropriate three a acoustical infill (item 8200100 or sizes available as special order, ca s 9/16" Tegular Inter available in many standard colors. Visual Selection Item Number * DWORKS Channeled Plant 5900CW7	e-letter color suffix (e.g., 5904W7 N M P r 5479). all Architectural Specialties at 1 877 ARM rlude® Silhouette® Bolt-Slot . All other suspension systems are availal Dimensions Nominal W x L x H	STRONG and select of Sonata® ble in standard White	otions 1-1-4 Suprafine® only. Other colors available Performance Acoustics NRC NRC NRC 0.75, 0.95 [†]	Trimlok® Screw-Slot as special order. Selection Dots represent highest level of acoustical performance Fire Rating Class A
When specifying or orde NRC when installed with NOTE: For veneers and s Suspension Systems 15/16" Vector Prelude® Prelude and Suprafine are a Ceiling Plank Edge Profile FSC®-certified WOOI	5903W9 rring, include the appropriate three a acoustical infill (item 8200100 or izes available as special order, cass 9/16" Tegular Inter available in many standard colors. Visual Selection Item Number • DWORKS Channeled Plant 5900CW7 5900CW8	e-letter color suffix (e.g., 5904W7 N M P r 5479). all Architectural Specialties at 1 877 ARM rlude® Silhouette® Bolt-Slot . All other suspension systems are availal Dimensions Nominal W x L x H <u>k Perforated with Acoustical F</u> 5.553" x 8' x 3/4"	STRONG and select of Sonata® ble in standard White	otions 1-1-4 Suprafine® only. Other colors available Performance Acoustics NRC № 0.75, 0.95† 0.75, 0.95†	Trimlok® Screw-Slot e as special order. Selection Dots represent highest level of acoustical performance Fire Rating Class A Class A
When specifying or orde NRC when installed with NOTE: For veneers and s Suspension Systems 15/16" Vector Prelude® Prelude and Suprafine are a Ceiling Plank Edge Profile FSC®-certified WOOI	5903W9 rring, include the appropriate three a acoustical infill (item 8200100 or sizes available as special order, cass 9/16" Tegular Inter available in many standard colors. Visual Selection Item Number * DWORKS Channeled Plant 5900CW7 5900CW8 5900CW9	e-letter color suffix (e.g., 5904W7 N M P r 5479). all Architectural Specialties at 1 877 ARM fude® Silhouette® Bolt-Slot . All other suspension systems are availal Dimensions Nominal W x L x H k Perforated with Acoustical F 5.553" x 8' x 3/4" 5.553" x 8' x 3/4"	STRONG and select of Sonata® ble in standard White	otions 1-1-4 Suprafine® only. Other colors available Performance Acoustics NRC NRC NRC NRC 0.75, 0.95 [†] 0.75, 0.95 [†] 0.60, 0.70 [†]	Trimlok® Screw-Slot as special order. Selection Dots represent highest level of acoustical performance Fire Rating Class A
When specifying or orde NRC when installed with NOTE: For veneers and s Suspension Systems 15/16" Vector Prelude® Prelude and Suprafine are a Ceiling Plank Edge Profile FSC®-certified WOOI	5903W9 rring, include the appropriate three a acoustical infill (item 8200100 or sizes available as special order, ca s 9/16" Tegular Inter available in many standard colors Visual Selection Item Number • DWORKS Channeled Plan 5900CW7 5900CW8 5900CW9 5901CW7	e-letter color suffix (e.g., 5904W7 N M P r 5479). all Architectural Specialties at 1 877 ARM rlude® Silhouette® Bolt-Slot All other suspension systems are availal Dimensions Nominal W x L x H k Perforated with Acoustical F 5.553" x 8' x 3/4" 5.553" x 8' x 3/4" 5.553" x 8' x 3/4"	STRONG and select of Sonata® ble in standard White	• otions 1-1-4 Suprafine® only. Other colors available Performance Acoustics NRC NRC ■ 0.75, 0.95 [†] 0.75, 0.95 [†] 0.60, 0.70 [†] 0.75, 0.95 [†]	Trimlok® Screw-Slot as special order. Selection Dots represent highest level of acoustical performance Fire Rating Class A Class A Class A Class A
When specifying or orde NRC when installed with NOTE: For veneers and s Suspension Systems 15/16" Vector Prelude® Prelude and Suprafine are a Ceiling Plank Edge Profile FSC®-certified WOOI	5903W9 rring, include the appropriate three a acoustical infill (item 8200100 or izes available as special order, ca s 9/16" Tegular Inter available in many standard colors. Visual Selection Item Number• DWORKS Channeled Plant 5900CW7 5900CW8 5900CW9 5901CW7 5901CW7	e-letter color suffix (e.g., 5904W7 N M P r 5479). all Architectural Specialties at 1 877 ARM fude® Silhouette® Bolt-Slot . All other suspension systems are availal Dimensions Nominal W x L x H k Perforated with Acoustical F 5.553" x 8' x 3/4" 5.553" x 8' x 3/4"	STRONG and select of Sonata® ble in standard White	otions 1-1-4 Suprafine® only. Other colors available Performance Acoustics NRC NRC NRC NRC 0.75, 0.95† 0.60, 0.70† 0.75, 0.95† 0.75, 0.95† 0.75, 0.95†	Trimlok® Screw-Slot e as special order. Selection Dots represent highest level of acoustical performance Fire Rating Class A Class A Class A

NRC 0.70 0.95 when installed with 5/8" BioAcoustic" infill (item 5479). NOTE: For veneers and sizes available as special order, call Architectural Specialties at 1 877 ARMSTRONG and select options 1-1-4.

WOODWORKS® Channeled -Natural Variations[™]

Tegular and Vector® Panels and Ceiling and Wall Planks

Recycled 92%	armstrong.com/greengenie
	LEED for Schools Acoustics Low Emitting or CHPS
Location Dependent *Options Available	
Colors and Perforations	

NV Maple (NMP) NV Light Cherry (NLC)

NV Dark Cherry (NDC)

13mm profile with 3mm groove (W7) 5mm profile with 3mm groove (W8) 25mm profile with 3mm groove (W9)

Wall Plank Visual Selection

Performance Selection Dots represent highest level of acoustical performance

Edge Profile FSC®-certified WOO	Item Number * DWORKS Channeled Wall	Dimensions Nominal W x L x H Plank Perforated with Acoust	ical Fleece	Acoustics NRC	Fire Rating
Tongue & Groove	5900WW7	5.553" x 8' x 3/4"		0.90†	Class A
	5900WW8	5.553" x 8' x 3/4"		0.90† •	Class A
	5900WW9	5.553" x 8' x 3/4"		0.75†	Class A
ų –	5901WW7	5.553" x 10' x 3/4"		0.90†	Class A
	5901WW8	5.553" x 10' x 3/4"		0.90†	Class A
	5901WW9	5.553" x 10' x 3/4"		0.75†	Class A

When specifying or ordering, include the appropriate three-letter color suffix (e.g., 5474WW7 N M P)

† NRC 0.75 or 0.90 when installed with BioAcoustic™ Infill (item 5479).

NOTE: For veneers and sizes available as special order, call Architectural Specialties at 1 877 ARMSTRONG and select options 1-1-4.

For Wall Accessories, see page 8.

Natural Variations Finishes Physical Data

Material

FSC-certified fire retardant medium density fiberboard with face-cut veneers (SW-COC-003601). For more information about FSC-certified products or to view our FSC certification letter, visit armstrong.com/woodworksfsc

Surface Finish Clear or tinted semigloss coating

Fire Performance ASTM E84 surface burning characteristics. Flame Spread Index 25 or less. Smoke Developed Index 50 or less. CAN/ULC S102 surface burning characteristics. Flame Spread Rating 25 or less. Smoke Developed Classification 50 or less.

Application Considerations

Variation among panels may occur due to the natural characteristics of the wood and grain.

It is very important that WoodWorks panels are climatized prior to installation. Relative humidity between 25% and 55% and temperatures between 50°F and 86°F must be maintained throughout the life of the product.

Installation Consideration

WoodWorks ceiling and wall planks require expansion joints. Consult installation Instructions for full details.

Specification Consideration

Attention: For FSC-certified wood products to maintain their CoC certification, products must be sold to a CoC-certified distributor or directly to the installing contractor. Failure to do so breaks the CoC.

Warranty

One (1) year limited warranty. Details: armstrong.com/warranty

Weight; Square Feet 2.2 lbs/SF (bulk packed)



Tegular and Vector® Panels and

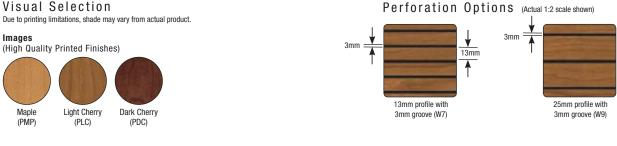
Ceiling and Wall Planks

Additional Attributes of Images Finishes

- Images finishes provide a high quality wood visual at our most economical price
- Larger Tegular and Vector panel sizes 2' x 4', 1' x 4', and 30" x 30" for even more design flexibility
- BioAcoustic[™] infill panels can enhance acoustics and contribute to LEED® credits
- For custom sizes, contact the Architectural Specialties project management team at 1 877 ARMSTRONG and select prompts 1-1-4.



WoodWorks Channeled 2' x 2' Images finish in Maple



For custom sizes, contact the Armstrong Architectural Specialties project management team at 1 877 ARMSTRONG and select prompts 1-1-4.

Visual Selection



*

25mm

1

WOODWORKS[®] Channeled – Images[™] Finishes *€* Tegular and Vector[®] Panels and

Ceiling and Wall Planks

Colors and Perforations

Images Maple (PMP) Images Light Cherry (PLC) Images Dark Cherry (PDC) 13mm profile with 3mm groove (W7) 25mm profile with 3mm groove (W9)

Tegular and	Vector Visual Se	lection		Performance Sel	ection Dots represent highest level of acoustical performance
Edge Profile	ltem Number ◆	Dimensions Nominal W x L x H		Acoustics NRC	Fire Rating
W00DW0RKS Char	neled Tegular Perforate	d with Acoustical Fleece			
9/16" Tegular	6683W7	2' x 2' x 0.688"		0.75, 0.80†	Class A
<u></u>	6683W9	2' x 2' x 0.688"		0.65, 0.65 [†]	Class A
	6681W7	1' x 4' x 0.688"		0.75, 0.80 [†]	Class A
	6681W9	1' x 4' x 0.688"		0.65, 0.65†	Class A
	6685W7	2' x 4' x 0.688"		0.75, 0.80†	Class A
	6685W9	2' x 4' x 0.688"		0.65, 0.65†	Class A
	6687W7	30" x 30" x 0.688"		0.75, 0.80†	Class A
	6687W9	30" x 30" x 0.688"		0.65, 0.65 [†]	Class A
W00DW0RKS Char	neled Vector Perforated	with Acoustical Fleece		•	
1/4" Reveal with 15/16" Vector	6682W7	2' x 2' x 0.688"		0.75, 0.80†	Class A
	6682W9	2' x 2' x 0.688"		0.65, 0.65 [†]	Class A
	6680W7	1' x 4' x 0.688"		0.75, 0.80†	Class A
	6680W9	1' x 4' x 0.688"		0.65, 0.65 [†]	Class A
	6684W7	2' x 4' x 0.688"		0.75, 0.80 [†]	Class A
	6684W9	2' x 4' x 0.688"		0.65, 0.65 [†]	Class A
	6686W7	30" x 30" x 0.688"		0.75, 0.80 [†]	Class A
	6686W9	30" x 30" x 0.688"		0.65, 0.65 [†]	Class A
NRC when installed wi NOTE: For veneers and	th acoustical infill (item 5479). I sizes available as special order,	ree-letter color suffix (e.g., 6683W7 <u>P M P</u> call Architectural Specialties at 1 877 ARM	,	t options 1-1-4	
Suspension System					
15/16" Vector	9/16" Tegular				
Prelude®	In	terlude® Silhouette® Bolt-Slot	Sonata [®]	Suprafine® TrimI	ok® Screw-Slot

Prelude and Suprafine are available in many standard colors. All other suspension systems are available in standard White only. Other colors available as special order.

Ceiling Plank Visual Selection				rformance Sele	ction Dots represent highest level of acoustical performance	I
Edge Profile	ltem Number ◆	Dimensions Nominal W x L x H		Acoustics NRC	Fire Rating	
WOODWORKS Channe	eled Plank Perforated v	vith Acoustical Fleece				
Tongue & Groove	6688CW7	5.553" x 8' x 0.688"		0.75, 0.95†	Class A	
	6688CW9	5.553" x 8' x 0.688"		0.65, 0.70†	Class A	
	6689CW7	5.553" x 10' x 0.688"		0.75, 0.95†	Class A	
	6689CW9	5.553" x 10' x 0.688"		0.65, 0.70†	Class A	•••••
•••••••••••••••••••••••••••••••••••••••	•••••	•••••••••••••••••••••••••••••••••••••••		•••••••••••••••••••••••••••••••••••••••	•••••••••••••••••••••••••••••••••••••••	•••••

When specifying or ordering, include the appropriate three-letter color suffix (e.g., 6688CW7 PMP)

† NRC 0.70 or 0.95 when installed with 5/8" BioAcoustic" infil. NOTE: For veneers and sizes available as special order, call Architectural Specialties at 1 877 ARMSTRONG and select options 1-1-4.

Suspension Systems

15/16" Standard: Prelude®

WOODWORKS[®] Channeled – ഈ Images[™] Finishes

Tegular and Vector Panels and **Ceiling and Wall Planks**

Recycled	92%
Content:	9Z /0

armstrong.com/greengenie

LEED for Schools

LEED[®] Credits Energy Waste Recycled Local Mgmt Content

V

Materials Emittina Materials V V

Location Dependent Options Available

Renewable

Low

Colors and Perforations

Images Maple (PMP) Images Light Cherry (PLC) Images Dark Cherry (PDC)

13mm profile with 3mm groove (W7) 25mm profile with 3mm groove (W9)

Visual Selection

Performance Selection Dots represent highest level of acoustical performance

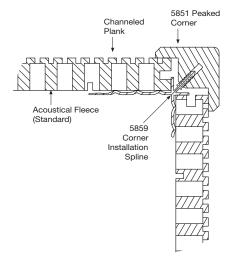
Edge Profile	ltem Number ◆	Dimensions Nominal W x L x H	Acoustics NRC	Fire Rating
W00DW0RKS Chann	eled Wall Plank Perforat	ed with Acoustical Fleece	(1-	
Tongue & Groove	6688WW7	5.553" x 8' x 0.688"	0.90† •	Class A
	6688WW9	5.553" x 8' x 0.688"	0.75 [†]	Class A
	6689WW7	5.553" x 10' x 0.688"	0.90† •	Class A
	6689WW9	5.553" x 10' x 0.688"	0.75† •	Class A

◆ When specifying or ordering, include the appropriate three-letter color suffix (e.g., 6688WW7 P_MP)

↑ NRC 0.75 or 0.90 when installed with BioAcoustic[™] Infill (item 5479).

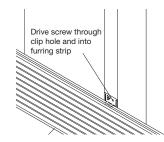
NOTE: For veneers and sizes available as special order, call Architectural Specialties at 1 877 ARMSTRONG and select options 1-1-4.

Wall Installation Details



Channeled Clip

Vertical Wall Panel Installation with Channeled Clip (item 5389)



Horizontal Wall Panel Installation with Channeled Clip (item 5389)

Wall Panel and Corner Assembly

Images Finishes Physical Data

Material

Fire retardant medium density fiberboard with high quality printed visual.

Surface Finish

Clear semigloss coating

Fire Performance

ASTM E84 surface burning characteristics: Flame Spread Index 25 or less. Smoke Developed Index 50 or less.

ASTM E1264 Classification Composite – Fire Class A

CAN/ULC S102 surface burning characteristics: Flame Spread Rating 20. Smoke Developed Classification 0.

Application Considerations

Application Considerations Images finishes feature a high definition print finish. A pattern repeat will occur approximately every 30". It is very important that WoodWorks panels are climatized prior to installation. Relative humdity between 25% and 55%, and temperatures between 50°F and 86°F must be proint to the outpout the life of the product maintained throughout the life of the product.

Installation Consideration WoodWorks ceiling and wall planks require expansion joints. Consult installation Instructions for full details.

Seismic Installation

These systems have been engineered, tested, and meet the requirements for applications in Seismic Design Categories D. E. and F.

Warrantv

One (1) year limited warranty. Details in back of catalog or at armstrong.com/warranty

Panel Weight; Square Feet/Carton 2.2 lbs/SF (bulk packed)

Accessories

Colors

NV Maple (NMP) Images Maple (PMP) NV Light Cherry (NLC) Images Light Cherry (PLC) NV Dark Cherry (NDC) Images Dark Cherry (PDC)

Natural Variations[™] and Images[™] finishes are designed to coordinate with each other. All accessory items on this page should be used with Natural Variations and Images finishes.

Ceiling Trim and Accessories

Item Number	Description	Dimensions	Color	Pieces/Carton
5415W1+	4" WoodWorks Trim (with FSC®-certified wood substrate)	4" x 8' x 3/4"	See Colors Above	6
5419W1+	6" WoodWorks Trim (with FSC-certified wood substrate)	6" x 8' x 3/4"	See Colors Above	4
5659W1+	4" WoodWorks Trim (with aluminum substrate)	4" x 10'	See Colors Above	6
5660W1*	6" WoodWorks Trim (with aluminum substrate)	6" x 10'	See Colors Above	6
5479	BioAcoustic™ Infill Panel	2' x 2' x 5/8"	Beige Matte	12
5823	BioAcoustic Infill Panel	2' x 2' x 5/8"	Black Matte	12
8200100	Fiberglass Infill Panel	2' x 2' x 1"	Black Gloss	12

* When specifying or ordering, include the appropriate three-letter color suffix that coordinates with your WoodWorks ceiling (e.g., 5415W1 N MP); Maple (NMP), Light Cherry (NLC), Dark Cherry (NDC)

Ceiling Plank Clips

	Item Number	Description	Dimensions	Color	Pieces/Carton
Ś	5389	Channeled Panel Clip	N/A	N/A	250
9	5948	Linear and Channeled Trim Connector Clip		N/A	30

Wall Panel Accessories

Item Number	Description	Dimensions	Color	Pieces/Carton
5389	Channeled Clip	N/A	N/A	250
585508*	4" Base Molding	8'-4"	NMP, NLC, or NDC	Bulk
585608*	6" Base Molding	8'-4"	NMP, NLC, or NDC	Bulk
5857**	Finish Molding (direct-applied)	8'- 4" (08), 9'- 4" (09), or 10'-2" (10)	NMP, NLC, or NDC	Bulk
5907**	1.875" Finish Molding (with furring strips)	8'-4" (08), 9'-4" (09), or 10'-2" (10)	NMP, NLC, or NDC	Bulk
5867**	Inside Corner Molding	8'-4" (08), 9'-4" (09), or 10'-2" (10)	NMP, NLC, or NDC	Bulk
5851**	Peak Corner (Solid Wood)	8' (08), 9' (09), or 9'-10" (10)	NMP, NLC, or NDC	Bulk
5852**	Bullnose Corner (Solid Wood)	8' (08), 9' (09), or 9'-10" (10)	NMP, NLC, or NDC	Bulk
5853**	Reverse Bead Corner (Solid Wood)	8' (08), 9' (09), or 9'-10" (10)	NMP, NLC, or NDC	Bulk
5854**	Chamfered Corner (Solid Wood)	8' (08), 9' (09), or 9'-10" (10)	NMP, NLC, or NDC	Bulk
5859**	Corner Installation Spline (Concealed) (Plastic (X) or Aluminum (Y))	8' (08), 9' (09), or 9'-10" (10)	N/A	Bulk

When specifying or ordering, include the appropriate three-letter color suffix (e.g., 585508 <u>N M P</u>); Maple (NMP), Light Cherry (NLC), Dark Cherry (NDC) When specifying or ordering, include the appropriate length suffix (if applicable) or finish/material suffixes **

EXAMPLES: 585109NDC - 9' Decorative Corner in Natural Variations Dark Cherry; 585909X - 9' Corner Installation Spline in Plastic

NOTE: When a Decorative Corner is selected, you must also specify the Corner Installation Spline

