www.monoglass.com

07 21 00/MON BuyLine 2295



INSULATING YOUR WORLD





commercial



residential

sports facilities



industrial

marine



THERMAL INSULATION - ACOUSTIC CONTROL

Providing architects, engineers and builders around the world with safe, versatile, competitive and effective spray-on insulation for 25 years. **Monoglass[®]** Spray-On is an engineered product specifically designed as a thermal, acoustic material for a wide variety of applications within the construction industry.

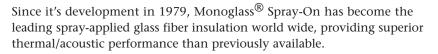
The product is suitable for use in multi-tenancy residences, airports, theatres, auditoriums, churches, schools, metal buildings, swimming pools and office buildings.


Monoglass[®] Spray-On is applied by trained applicators using approved equipment, ensuring quality control and continuity nationwide.

The product is a white, non-combustible, inorganic, elongated glass fiber, blended with binders for spraving in a monolithic one-pass application to the desired thickness on any surface configuration. It bonds easily to concrete, steel, wood, gypsum, rigid fiberglass and plastic insulations.

National, one low price material marketing qualifies **Monoglass**[®] as the economical, quality Spray-On wherever high thermal value, light reflectance, sound attenuation and acoustic

control are required.





Soffits and irregular substrates easily insulated with Monoglass

SAFE

Monoglass® Spray-On, made from 37% re-cycled glass, is non-toxic, odorless, and bright white for higher light reflectance. Monoglass[®] is a non-combustible product, eliminating the concerns and disadvantages of combustible cellular plastic or cellulose insulations.

Thermal parking garage application; St. Luke's Hospital, Houston, Texas



Acoustic

Spray-On Application

VERSATILE

Monoglass[®] Spray-On allows for flexibility and freedom of design, providing options previously unavailable to the architect. Monoglass® bonds easily to concrete, wood, steel, gypsum, rigid fiberglass and plastic insulations. The pneumatic application creates a monolithic, carpet-like texture which can be adapted to meet various surface finish requirements.

COMPETITIVE

Monoglass[®] Spray-On is installed to a lower density than competitive products, thereby reducing installed weight. As a result, high thermal values (R-20/R.S.I. 3.5 on horizontal surfaces, R-28/R.S.I. 4.9 on vertical surfaces) can be achieved without expensive mechanical support or multi-layer applications. Construction time and costs are reduced with economical, clean and fast installation.



Non-combustible Monoglass applied over

fireproofing; University of California



EFFECTIVE

Monoglass[®] Spray-On c<u>ombines inorganic glass</u> fibre wi<u>th non-</u> resoluble binders for a one-pass spray application to any surface configuration. The monolithic application becomes part of the building structure, producing a more effective system which resists heat passage, air leakage and moisture migration. Proven performance, longevity and exceptional bond strength makes Monoglass[®] the choice of architects, builders and building owners.

Thermal **Properties**

Monoglass[®] Spray-on has the highest R-Value per inch available in a spray applied fiber product. At R-4.0/R.S.I. 0.7 per inch, installations of R-20/R.S.I. 3.5(overhead) are achieved with only 5 inches of product, with no mechanical support required. Wall applications can be applied to R-28/R.S.I. 4.9 quickly and easily without meshing.

Fire Hazard Classification

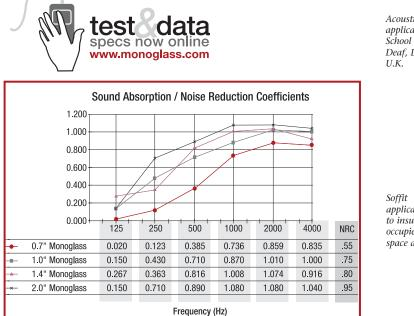
Monoglass[®] is non-combustible and inorganic, and will not provide any assistance to the build-up of fire. Monoglass[®] Spray-On meets Code requirements for non-combustibility and use in multi-story, multi-tenancy, high population density structures. Monoglass[®] is approved for use over spray applied fireproofing materials and will not affect fire ratings.

Acoustical Performance

Monoglass[®] Spray-On provides high Noise Reduction Coefficients to control airborne noise within our living and working environments. Monoglass' high Sound Transmission Coefficient values control sound levels between spaces in multitenancy buildings, hotels, offices, condominiums and townhouses.

07 21 00/MON BuyLine 2295 Condensation Control

Monoglass[®] combined with proper ventilation. provides a solution to many condensation problems. The monolithic application eliminates dead air spaces which can lead to condensation formation, and covers internal projections in conjunction with exterior claddings to minimize cold and heat transmission.



Acoustic ceiling application, School for the Deaf, London,



application to insulate occupied space above



Test Standard	Test	Requirement	Result
Thermal Resistance	ASTM C-518-76	Report Value	RSI = 28.12 m*K/W R = 4.00 F*ft ² *hr/BTU in
Thermal Conductance	ASTM C-518-76	Report Value	KSI = 0.036 W/(m*k) K = 0.25 BTU*in/(ft*hr*F)
Non-Combustibility	ASTM E-136-82 CAN 4-S114-78	Non-Combustible	Non-Combustible
Surface Burning	ASTM E-84	Flame Spread < 25	Flame Spread = 0
Characteristics	CAN/ULC S102-M88	Smoke Developed < 50	Smoke Developed = 0
Smolder Resistance	ULC-C723(S)	Mass Loss < 5.0%	Mass Loss 0.37%
Air Erosion	ASTM E-859	Report Value	No Weight Loss
Wind Tunnel Test*	ASTM D-3161	No Delamination	No Erosion (100 km/h, 60 mph)
Adhesion/Cohesion	ASTM E-736-86	> 1.7 KPA	Passed
Fungal Bacteria Resistance	ASTM G-21	No Growth of Fungi	No Growth
Noise Reduction Coefficient	ASTM C-423-77/ISO 354	Report Value	17mm, 0.7" = 0.55 25mm/1" = 0.75 35mm, 1.4" = 0.80 50mm/2" = 0.95

* Test applies to a modified, non-standard application of Monoglass.Contact Monoglass Inc. for complete information.

Monoglass Color Spray



Monoglass Bonding Adhesives are now pre-tinted in four shades, allowing tinted finishes to be achieved without spray painting or dyeing. Tinted finishes are an excellent choice for any application that requires controlled lighting and acoustics.

Perfect for use in Film Studios, Theaters, Night Clubs, Gymnasiums and Restaurants.Monoglass Spray-On gives an attractive finish and excellent thermal and acoustic insulation performance all in one product. Monoglass also provides the added safety of a non-combustible, combined with higher thermal resistance (R-4.0 per inch) than combustible cellulose insulations.

Standard Specification Guide

PART 1 - GENERAL

- RELATED WORKS AND SECTIONS 1.1 a) Section 07210 - Building Insulation b) Section 09820 - Acoustical Insulation
- 1.2 WORK INCLUDED Provide all labor, materials and equipment necessary to provide a complete installed application of sprayed thermal/acoustic insulation applied to areas indicated on the drawings and described herein.
- 1.3 QUALIFICATIONS OF APPLICATORS All firms of applicators performing the work of this section must be approved by the manufacturers of the sprayed thermal/acoustic material.
- 14 SAMPLES If requested, provide samples, minimum 4" x 4" of spraved insulation bonded to a piece of rigid board.
- MANUFACTURER'S LITERATURE 1.5 Copies of the manufacturer's literature, clearly indicating conditions of acceptance and methods of applications shall be available on site before, and during, period of application of work of this section. Manufacturer shall provide project references for work completed, still performing and in place, for a minimum of 10 years. 1.6 DELIVERY

Materials to be delivered to the site in original, labeled and unopened packages.

- STORAGE 1.7 Materials to be stored on site in a warm, dry place and either on a concrete floor or a wood platform. Monoglass $\ensuremath{\mathbb{R}}$ Bonding Adhesive must be kept from freezing at all times. ENVIRONMENTAL CONDITIONS 1.8
 - a) Work on this section shall only be performed under the conditions stated in the manufacturer's printed application instructions.
 - b) Sufficient heat and ventilation must be provided at all times during installation and drying of spray insulation according to manufacturer's printed instructions.
- PATCHING 19

All patching and repairing of sprayed thermal insulation due to cutting by other trades shall be performed under this section and paid for by the trade performing the cutting.

1.10 PROTECTION

- a) Provide adequate protection to adjacent surfaces from being sprayed by means of drop cloths, polyethylene sheets, with necessary taping.
- b) Close off and seal any duct work in areas where sprayed insulation is being applied.
- 1.11 MANUFACTURER'S REPRESENTATIVE Allow the manufacturer's representative full access to the site.

PART 2 - PRODUCTS

2.1 MATERIALS

- a) Spray-applied materials shall be Monoglass® Spray-On White Fiber conforming to CAN 4-S114-78 & ASTM E-136 using Monoglass[®] Liquid Bonding Adhesive manufactured by Monoglass[®] Incorporated. b) Thermal/acoustic insulation shall not contain asbestos.
- free crystalline silica or combustible fibers, and shall exhibit the following properties:

PROPERTY	TEST METHOD RESULTS	
Fire Hazard Classification	ASTM E84-79:	
	Flame Spread - 0	
	Smoke Developed - 0	
Bond Strength	ASTM E-736:	
	4.062kPA	
Non-Combustibility	ASTM E-136	
Smolder Resistance	CGSB 51-GP-36P	
Dry Density	ASTM D-1622-83:	
	3.0 pounds/cubic foot	
Thermal Conductivity	ASTM C-518:	
	K-Factor .25	
	R-Value 4.00/inch	
Noise Reduction Coefficient	ISO 354:	
	25mm/1" NRC = .75	
	50mm/2" NRC = .95	
Fire Gas Toxicity University	Passed	
of Pittsburgh Protocol		
Fungus & Bacterial Resistance	ASTM G-21-90	
	No Growth	
Air Erosion	ASTM E-859 at 20ft/sec;	
	No weight loss or damage	



(Top & Bottom) Gray Monoglass application; **Ohio** State University Stadium



c) MONOGLASS[®] Bonding Adhesive shall be mixed with fresh, clean potable water to the exact proportions recommended by the manufacturer.

PART 3 - EXECUTION

3.1

- EXAMINATION Examine all surfaces and conditions to which the work of this section is to be applied. Ensure they are adequate to provide a satisfactory application of the specified materials. Report any deficiencies to the design authority.
- 3.2 PREPARATION
 - a) Remove any dust, dirt, foreign material, loose paint, etc. on surfaces to which the work is to be applied, which could otherwise create a false bond or staining of insulation. Clean and seal as required.
 - b) Verify bond requirements and compatibility of all surfaces to receive thermal insulation materials.
 - c) Ensure that all ducts, piping, equipment, or other items which would interfere with application of thermal insulation are not positioned until thermal insulation work is completed.
- 33 APPLICATION
 - a) Mix and apply thermal insulation in strict accordance with manufacturer's recommendations.
 - b) Apply insulation to the substrate as specified in the site drawings.
 - c) Apply insulation to substrate in sufficient thickness to achieve the required thermal (acoustical) value. Board tamp and over-spray with adhesive if required by design authority.

3.4 CLEAN-UP

- a) Remove sprayed thermal insulation from material and surfaces not specifically required to be insulated. b) Broom clean work areas affected by the work of this
 - section.

3.5 OPTIONS

3.6

- a) If required by design authority, board tamp sprayed insulation surface and apply Monoglass[®] adhesive to seal the tamped insulation surface, in accordance with manufacturer's written instructions.
- b) Paint as required, or apply spray insulation using manufacturer's pre-tinted adhesives, as per manufacturers instructions.
- RETURN AIR PLENUMS For return air plenum applications, finish as in Options 3.5(a).

Monoglass Incorporated 922 - 1200 West 73rd Avenue Vancouver, BC, Canada V6P 6G5 Tel: 604-261-7712 / 1-888-777-2966 in North America Fax: 604-261-1342 www.monoglass.com e-mail: info@monoglass.com

