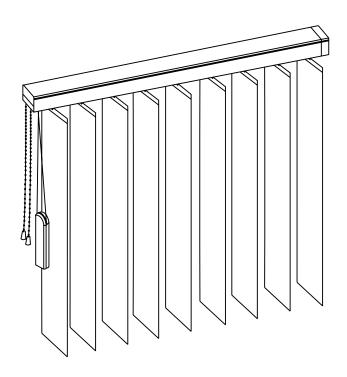
Table of Contents Discoveries[®] Vertical Blinds

Discoveries Vertical Blinds Product Index	PAGE 3
Discoveries Vertical Blinds Pricing	4-7
Discoveries Vertical Blinds Product Information	
Decomatic® Headrail System	8 9
Discoveries Vertical Blinds Specialty and Valance Options	10
Discoveries Vertical Blinds Design Features	11
Discoveries Vertical Blinds Installation and Measuring Information	12
Discoveries Vertical Blinds Decomatic Stacking Charts	13
Discoveries Vertical Blinds Panogram Stacking Charts	14
Discoveries Vertical Blinds Pattern and Color Chart	15
Warranty	17



* Click BACK on any page to return to the Table of Contents*

Product Index Discoveries[®] Vertical Blinds Information

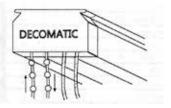
Pattern	Price Chart	Free Hanging (FH) Channel Panel (CP)	Fabric Type	# Of Colors	Opacity	FR	Eco Friendly	Genesis Companion
Avenue	6	FH	Vinyl	5	5	\checkmark		
Avenue-S▽	6	FH	Vinyl	5	5	\checkmark		
Avery	5	FH	Vinyl	4	5	\checkmark		
Barnabas	2	FH	Vinyl	4	5	\checkmark		
Basic Curved	1	FH	Vinyl	4	5	\checkmark		
Berber Slub	6	FH/CP	Fabric	3	2		\checkmark	\checkmark
Bollywood	6	FH	Vinyl	5	5	\checkmark		
Cabaret	5	FH	Vinyl	4	5	\checkmark		
Cabos	5	FH/CP	Fabric	2	1		\checkmark	\checkmark
Cambric	4	FH/CP	Fabric	6	2			
Castile	4	FH	Vinyl	5	5	\checkmark		
Chameleon	7	FH	Fabric	4	3		\checkmark	
Crosby	8	FH/CP	Fabric	1	2		· ✓	
Crystaline	8	FH	Vinyl	2	1/2	\checkmark		
Curved	2	FH	Vinyl	6	5	v √		
Delfino	4	FH		4	5	v √		
	4	FH	Vinyl			v √		
Dupioni	-		Vinyl	3	5			
Embroidery	6	FH	Vinyl	5	5	\checkmark		
Fiji	6	FH	Vinyl	5	5	\checkmark		
Frontier	4	FH	Vinyl	6	5	\checkmark		
Gavin	7	FH/CP	Fabric	2	5			
Glacier	4	FH	Vinyl	7	5	\checkmark		
Greenwich	4	FH/CP	Fabric	2	2		\checkmark	
Grover	3	FH/CP	Fabric	2	3			
Hombre	6	FH/CP	Fabric	3	2		\checkmark	\checkmark
Island Breeze	5	FH/CP	Fabric	1	3			
Justin	4	FH	Vinyl	4	5	\checkmark		
La Palma	7	FH	Vinyl	4	5	\checkmark		
Lagoon	5	FH	Vinyl	6	5	\checkmark		
Lisbon	6	FH	Vinyl	5	5	\checkmark		
Loyola-S▽	6	FH	Vinyl	4	5	\checkmark		
Mont Clare	5	FH	Vinyl	5	5	\checkmark		
Montana	5	FH	Vinyl	5	5	\checkmark		
Niagara	4	FH	Vinyl	4	5	\checkmark		
NightLife	2	FH/CP	Fabric	3	2		\checkmark	
OpenWeave	8	FH/CP	Fabric	5	3			
Palisade	3	FH	Vinyl	4	5	✓		
Presley	7	FH	Fabric	2	3	•	1	
Quaker	7	FH	Fabric	2	3		v	
Reflection	8	FH/CP	Fabric	3	2	\checkmark	\checkmark	
						\checkmark	v	
Ridgefield	3	FH	Vinyl	3	5	\checkmark		
Sahara	5	FH	Vinyl	5	5	✓		
South Pacific	5	FH/CP	Fabric	3	5			
Stonegate	6	FH	Vinyl	5	5	\checkmark		
Strie	5	FH/CP	Fabric	3	2		\checkmark	\checkmark
Summer Rain	6	FH	Vinyl	4	5	√		
Sunscreen	5	FH	Vinyl	3	1	\checkmark		
Text	8	FH/CP	Fabric	1	3			
Timberland	4	FH	Vinyl	4	5	\checkmark		
Times Square	8	FH	Vinyl	4	5	\checkmark		
Townhouse	8	FH	Vinyl	4	5	\checkmark		
Urban	8	FH	Aluminum	2	5	\checkmark		
Venus	1	FH	Vinyl	4	5	\checkmark		
Venus-S▽	4	FH	Vinyl	4	5	\checkmark		
Vertex	3	FH	Vinyl	5	5	\checkmark		
Village	8	FH/CP	Fabric	2	2		\checkmark	
Virtuoso-S▽	3	FH	Vinyl	3	5	\checkmark		
Watergate	6	FH	Vinyl	5	5	↓		
Watergate-S⊽	6	FH	Vinyl	5	5	v √		
Weave	6	FH/CP	Fabric	3	2	•	\checkmark	\checkmark
Wicker		FH/CP	Vinyl		5	✓	v	v
VVICKEI	6 5	FH FH/CP	Fabric	6	5	v	✓	\checkmark

 $\nabla \mathsf{Louver}$ Orientation is required at time of order, see page 11 for description.

Product Information Discoveries[®] Vertical Blinds - Decomatic[®] Headrail Systems

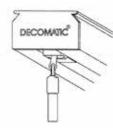
Product Features - Decomatic Headrail

- Fits rectangular window or door openings
- One Way or Split Draw Operation (Right control standard)
- · Nickel-plated Steel chain operating system
- Anodized Aluminum Track
- · Smooth and quiet traversing
- Replaceable vane carriers for easy onsite repair
- Automatic Clutch protected vane alignment



Product Features - One-Wand Headrail

- · Eliminates risk of strangulation from exposed cords
- Anodized Aluminum Track
- Wand operation for smooth and quiet traversing
- · Replaceable vane carriers for easy on site repair
- · Automatic Clutch protected vane alignment
- One-way draw only
- Wand size will be 2/3 of the blind length standard.



Size Standards

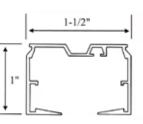
- Dimensions
 - Maximum width: 191"
 - Minimum width: 10"

Mounting Requirements • Inside Mount (IB)

- - Minimum Mounting Depth: 2 3/4"

Finished Dimensions

- Inside Mount (IB): -1/8"
- Outside Mount (ÓB): Ordered Width
- Light Gaps
 - Inside Mount (IB) Control Side: 1/4"



Important Child Safety Note

The revised American National Standard for Safety of Corded Window Covering products requires that blinds with cord loops must be mounted with functioning cord tensioners that have not been modified from original specifications.

Standard Cord Drops

Traverse cord loop is 6" above ordered vertical length. Tilt chain is 1/2 the length of the ordered vertical length.

Hardware Included

- Installation Brackets
- Cord Tensioner Bracket

Options

- No Charge
 - Chain and Clips on Fabric Louvers

 - Keyhole and Chain PVC Louvers
 Sewn-In Weights on Fabric Louvers
 Stack Right / Left / Split

 - Control Šide: Must be requested at time of order
 - One-Wand System Draw up to 191" wide
 - Optional wand sizes up to 99".
 - Butted Blinds: Must be requested at time of order
- Surcharge
 - Cut-Outs
 - Striping
 - Verticlips
 - Majesty Valance
- Exclusions: Motorization

- Ordering Notes To match dye lots for several verticals in same room, designate a room number.
- · Hems are sewn in both top and bottom of fabric vanes. Thus, shortening vanes less than 1" may be impossible. Please measure carefully
- Product warranty covers louver lengths up to 120". If exceeded, twisting may occur and order will require a signed Warranty Waiver.
- To price, use price chart specific to selected material and use line pricing based on louver option. Add valance and optional surcharges to line price.

Blind Operation

- Decomatic Headrail System
 - Pull down on front/back of cord loop to traverse vertical blinds side to side.
- Pull down back chains to rotate louvers and adjust light diffusion. One-Wand Headrail System
 - Pull wand right or left to traverse vertical blinds. Rotate wand to rotate louvers and adjust light diffusion.

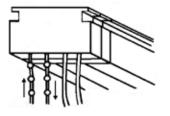
Caution

- Dye lot variations are inherent qualities of any textile fabric.
- · Colors appear different under varied light conditions.
- Heat registers, electric baseboard heat or other heat sources can emit heat intense enough to scorch fabric or melt PVC vanes.

Product Information Discoveries[®] Vertical Blinds - Panogram[™] Headrail System

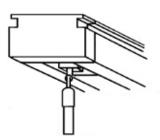
Product Features - Panogram Headrail

- · Fits rectangular window or door openings
- One Way or Split Draw Operation (Right control standard)
- · Nickel-plated Steel chain operating system
- Anodized Aluminum Track
- Smooth and guiet traversing
- · Automatic Clutch protected vane alignment



Product Features - Wand-Draw Headrail

- Eliminates risk of strangulation from exposed cords
- Anodized Aluminum Track
- Wand operation for smooth and quiet traversing
- Automatic Clutch protected vane alignment
- One-way draw only
- 30" wand



Size Standards

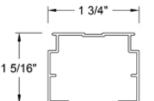
- Dimensions
 - Maximum width: 191"
 - Minimum width: 10"

Mounting Requirements

- Inside Mount (IB)
 - Minimum Mounting Depth: 2 3/4"

Finished Dimensions

- Inside Mount (IB): -1/8"
 Outside Mount (OB): Ordered Width
- Light Gaps
 - Inside Mount (IB) Control Side: 1/4"



Important Child Safety Note The revised American National Standard for Safety of Corded

Window Covering products requires that blinds with cord loops must be mounted with functioning cord tensioners that have not been modified from original specifications.

Standard Cord Drops

Traverse cord loop is 6" above ordered vertical length. Tilt chain is half the length of the ordered vertical length.

Hardware Included

- Installation Brackets
- Cord Tensioner Bracket

Options

- No Charge

 - Chain and Clips on Fabric Louvers Keyhole and Chain PVC Louvers

 - Sewn-In Weights on Fabric Louvers
 Stack Right / Left / Center / Split
 Control Side: Must be requested at time of order
 - Wand-Draw Stystem up to 191" wide
 - Butted Blinds: Must be requested at time of order
- Surcharge
 Cut-Outs

 - Striping
 - Verticlips
 - Majesty Valance
- Exclusions: Motorization

- Ordering Notes To match dye lots for several verticals in same room, designate a room number.
- Hems are sewn in both top and bottom of fabric vanes. Thus. shortening vanes less than 1" may be impossible. Please measure carefully.
- Product warranty covers louver lengths up to 120". If exceeded, twisting may occur and order will require a signed Warranty Waiver.
- To price, use price chart specific to selected material and use line pricing based on louver option. Add valance and optional surcharges to line price.

Blind Operation

- Panogram Headrail System
 - Pull down on front/back of cord loop to traverse vertical blinds side to side.
- Pull down back chains to rotate louvers and adjust light diffusion. Wand-Draw Headrail System
 - Pull wand right or left to traverse vertical blinds. Rotate wand to rotate louvers and adjust light diffusion.

Caution

- Dye lot variations are inherent qualities of any textile fabric.
- · Colors appear different under varied light conditions.
- Heat registers, electric baseboard heat or other heat sources can emit heat intense enough to scorch fabric or melt PVC vanes.

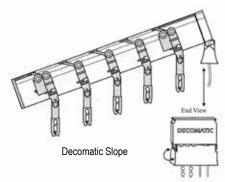
Product Information Discoveries[®] Vertical Blinds - Specialty Applications and Valances

Product Features - Angle Windows

- Decomatic[®] Slope

 Available for sloping, cathedral-type windows
 Most blinds will be TILT ONLY

 - Available in Anodized
 - One-Way (must stack to high side)
 - Chain operating system only



Size Standards

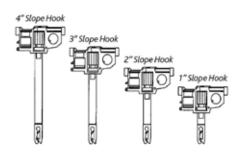
- Maximum Angle: 55 degrees
 Maximum Width: 240"
- Minimum Width: 10"
- Maximum Blind Weight: 45 lbs.

Ordering Notes

- Exact dimensions required!
 - Slope Track Width
 - Bottom Width
 - Low-Side Height
- High-Side Height
 Specify Control Side
- · Traversing capability depends on overall specifications.
- If blinds both tilt and traverse, controls must be on same side · To price: Add vertical blind price (use slope width of track and
- longest vane length) to Slope/Angle Track Surcharge. • Exclusion: Wand Draw

Options

- Control available on either left or right side
- Channel Panel Valance (Only)



Four different size hooks are used (one size per track). The length of the hook is determined by the angle of the track.

Product Features - Dust Cover Valance

- Pricing includes Dust Cover Valance
- Round Wrap
 - Standard for all outside or inside mounts with returns, using fabric louvers. However, Tailored Corners are available.
- Tailored Corner
- Standard for all outside or inside mounts when using PVC louvers
- · Utilizes a non-yellowing clear edge groover insert

Valance Type	OB or IB with returns Fabric	OB or IB with returns PVC/Aluminum	IB with no returns Fabric	IB with no returns PVC/Aluminum
Tailored Corner	Optional	Standard	Not available	Standard
Round Wrap	Standard	Not available	Not available	Not Available




Tailored Corner

Round Wrap

Wood Valance

- · Majesty Valance is available in eight colors: Buckeye, Cottage Pine, Ebony Wash, Gardenia, Java Roast, Mahogany, Natural, Navajo White. Color samples can be found in the Allure, Heartland Woods, Manh Truc and Genesis sample books.
- Standard return is 5 1/2" from back of valance to wall.
- If wood valance width is over 96" the valance will be spliced.
- Wood Valance is stapled to a channel panel piece for attachment to the vertical headrail.

Majesty Valance 4 1/2" height 5/8" thick



Product Information Discoveries[®] Vertical Blinds - Design Features

• Free Hanging

- Fabric verticals are available free hanging with enclosed weights standard. Sewn-in weights with open pocket sides are optional at no charge. Bottom weights with chains and clips can be requested for sewn-in only. Note: Several fabrics are too delicate for shipping with weights and chains inserted.
- Channel Panel Insert
- Channel Panel insert in color Ivory or White, with crystal clear edges, is available for most fabrics to provide energy efficiency.
- Channel Panel only
 - Channel Panel may be purchased separately (use FH row in price chart to price). Will be supplied with insert adhesive backing. Testing is recommended on a small area as some fabrics and wallpapers may adhere more strongly than others. We cannot guarantee the insert backing material will adhere to all fabrics.
- Vinyl
- May have a keyhole punched and chains inserted as a no charge option. S-shaped vinyl materials cannot be keyhole punched.
- Louver Orientation and Light Diffusion
 - S-shaped louvers have distinct left-facing/right-facing louver orientations that affect light diffusion. Louver orientation must be specified at time of order and cannot be changed in the field. S-shaped louver materials are designated on page 3.

Other Special Installations and Options

- Abutted Blinds
 - Channels may be ordered to butt together when dimensions exceed maximum widths. Exact measurements required.
- Cut-Outs
 - Free hanging verticals may be ordered for cut-out installations when objects interfere with louvers, i.e. air conditioner, heat register, etc.
- Striping
 - Using same louver material with a different colorway. Number of louvers in each colorway must be specified. (See page 13 for # of louvers in stacking charts for respective headrail systems)
- Verticlips
 - Verticlips allow a louver to be hung at each end to form a blind length return and help minimize light gap. (One pair of Verticlips and two louvers are shipped with this option)

Outside Light Source Top Down View **Finished Side** Light Diffusion Left Facing into Room Louvers

Outside Light Source Louver Orientation Top-Down View Finished Side Right Facing

Light Diffusion Louvers into Room

Product Features - Palladian Window Shelf

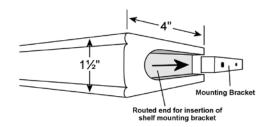
- · Double beaded hardwood shelf designed to mount horizontally in arched or angled openings to serve as divider and mounting surface for any window fashions product
- Allows area above shelf to be covered differently or uncovered
- Finishes available from Woodland Harvest and Heartland Woods
- Inside Mount Applications only

Size Standards

- Dimensions
 - Height: 1 1/2"
 - Depth: 4" (Can be cut down to 2" minimum upon request)
 - Maximum Length: 8'

Ordering Notes

- · Must be installed below the radius of window as routed ends are square
- Specify exact width from jamb to jamb. A 1/16" deduction will be taken by Lafayette.
- Ordered separate from Vertical Blind (Priced by lineal foot round up) from exact width to next highest lineal foot.)



Online Template Service

- Lafayette produced Flat fee.
- To order a factory-made template visit the Lafayette web site at www.lafvb.com
 - Print and complete template order form to be submitted via fax
 - Complete and submit web-based order form online.

Product Information Discoveries[®] Vertical Blinds - Installation and Measuring Information

Brackets

• The chart below shows the number of brackets that will be shipped as recommended by the manufacturer of the vertical track.

Width	# of Brackets	Width	# of Brackets
Up to 36"	2	100" to 129"	5
37" to 66"	3	130" to 159"	6
67" to 99"	4	160" to 189"	7

Inside mount

- Celing mount: Clip style, designed to screw directly to ceiling.

- Wall mount: L-brackets must be added by installer

Outside mount

- Celing mount: Rivets must be drilled out by installer

- Wall mount: Clip style with riveted on L-bracket

 If different bracket is desired other than the standard for type of mount (IB or OB), must be ordered separately at time of blind order.





Mounting Clip

Item# 98286

Decomatic Wall Bracket Adjustable Item# 98282

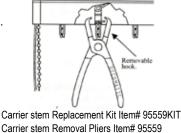


Panogram Wall Bracket

Replaceable Carrier Stems - Decomatic

- Stems can be removed with stem removal pliers, without un-mounting the headrail. Hook Replacement Kit and Hook Removal Pliers are available for purchase.
- 5/16" wide
- 185 degree rotation capability
- Maximum vane weight is 1 1/4 lbs.





Item# 90570HOBP

Carrier Stems - Panogram

These stems are not removable.

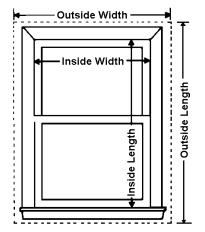


Best Practices for Measuring

- Always use a steel tape or a metal ruler for measuring.
- Always measure every window even though they look the same.
- Check for obstructions that could affect operation of the shade.
- For Inside Mount (jamb to jamb in a window or door, wall to wall in a room), give exact inside to inside width measurements, and top to bottom length measurements of the area to be covered.
- Measure the width in at least three places and specify the narrowest width.
- Measure the length in at least three places and specify the shortest length.
- Take two diagonal measurements. If there is a greater than 3/8" difference in diagonal measurements, outside mount is strongly recommended to avoid irregular light gaps.
- For Outside Mount, measure the exact width and height of the area to be covered.

Measuring Information

- Inside Mount
- For verticals installed inside an area (jamb to jamb in a window or door, wall to wall in a room) give EXACT inside to inside width measurements, and top to bottom length measurements of area to be covered. **DO NOT MAKE ALLOWANCES**. Factory will make all adjustments. Louvers will clear bottom between 1/4" and 1/2".
 See Mounting Requirements - pages 8 -9
- Outside Mount
 - Measure exact width and height of area to be covered. No allowances will be made by factory for width or length. When measuring from top of headrail to floor or ceiling to floor, a deduction of 1/2" to 3/4" is recommended. You must make this deduction!
 - To cover a window or door, vertical blind should overlap by minimum 3" 6" on each side to reduce light gap.
 - When installing above a window frame, vertical track should be installed at least 2" above frame or molding. Adjust length of vertical accordingly.



General Advisories

Please examine all merchandise and packages for accuracy and make sure all parts, brackets, etc. are included **before** sending them to be installed. While we constantly strive to make sure each order is exact and complete, we do occasionally make mistakes, and we cannot be responsible for trip charges or reinstallation charges. Repairs or remakes must be requested within 30 days of invoice date.

Product Information Discoveries[®] Vertical Blinds - Decomatic Stacking Charts

Decomatic 3 1/2" Louvers One-Way Draw Window Clearance

Ordered	Clear	No. of	Stack					
Width	Opening	Louvers	Back					
16 1/4	12 3/4	5	3 5/8					
19 3/8	15 1/2	6	3 7/8					
22 1/2	18 3/8	7	4 1/4					
25 1/2	21	8	4 1/2					
28 5/8	23 7/8	9	4 7/8					
31 3/4	26 5/8	10	5 1/8					
34 7/8	29 1/2	11	5 1/2					
38	32 1/4	12	5 3/4					
41 7/8	35 1/8	13	6 1/8					
44 1/4	37 7/8	14	6 3/8					
47 3/8	40 3/4	15	6 3/4					
50 3/8	43 3/8	16	7					
53 1/2	46 1/4	17	7 3/8					
56 5/8	49	18	7 5/8					
59 3/4	51 7/8	19	8					
62 7/8	54 5/8	20	8 1/4					
66	57 1/2	21	8 5/8					
69 1/8	60 1/4	22	8 7/8					
72 1/4	63 1/8	23	9 1/4					
75 1/4	65 3/4	24	9 1/2					
78 3/8	68 5/8	25	9 7/8					
81 1/2	71 3/8	26	10 1/8					
84 5/8	74 1/4	27	10 1/2					
87 3/4	77	28	10 3/4					
90 7/8	79 7/8	29	11 1/8					
94	82 5/8	30	11 3/8					
97 1/8	85 1/2	31	11 3/4					
100 1/4	88 1/4	32	12 12 3/8					
103 1/4 106 3/8	91 93 3/4	33 34	12 5/8					
100 3/8	95 5/4 96 5/8	35	12 5/6					
112 5/8	99 3/8	36	13 1/4					
115 3/4	102 1/4	37	13 5/8					
119 7/8	105	38	13 7/8					
122	107 7/8	39	14 1/4					
125 1/8	110 5/8	40	14 1/2					
128 1/8	113 3/8	41	13 7/8					
131 1/4	116 1/8	42	15 1/8					
134 3/8	119	43	15 1/2					
137 1/2	121 3/4	44	15 3/4					
140 5/8	124 5/8	45	16 1/8					
143 3/4	127 3/8	46	16 3/8					
146 7/8	130 1/4	47	16 3/4					
150	133	48	17					
153 1/8	135 7/8	49	17 3/8					
156 1/8	138 1/2	50	17 5/8					
159 1/4	141 3/8	51	18					
162 3/8	144 1/8	52	18 1/4 18 5/8					
165 1/2 168 5/8	147 149 3/4	53 54	18 5/8					
171 3/4	149 3/4	55	107/0					
174 7/8	152 3/8	56	19 1/4					
174 776	155 5/6	57	19 7/8					
181	160 7/8	58	20 1/8					
184 1/8	163 3/4	59	20 1/2					
187 1/4	166 1/2	60	20 3/4					
190 3/8	169 3/8	61	21 1/8					
		•'						

Decomatic 3 1/2" Louvers Center Draw Window Clearance

Ordered Width	Clear Opening	No. of Louvers	Stack Back*
18 3/4	12 7/8	6	3
25	18 1/2	8	3 1/4
31 1/8	24	10	3 5/8
37 3/8	29 5/8	12	3 7/8
43 5/8	35 1/4	14	4 1/4
49 7/8	40 7/8	16	4 1/2
56	46 3/8	18	4 7/8
62 1/4	52	20	5 1/8
68 1/2	57 5/8	22	5 1/2
74 3/4	63 1/4	24	5 3/4
81	68 7/8	26	6 1/8
87 1/8	74 3/8	28	6 3/8
93 3/8	80	30	6 3/4
99 5/8	85 5/8	32	7
105 7/8	91 1/4	34	7 3/8
112	96 3/4	36	7 5/8
118 1/4	102 3/8	38	8
124 1/2	108	40	8 1/4
130 3/4	113 5/8	42	8 5/8
136 7/8	119 1/8	44	8 7/8
143 1/8	124 3/4	46	9 1/4
149 3/8	130 3/8	48	9 1/2
155 5/8	136	50	9 7/8
161 3/4	141 1/2	52	10 1/8
168	147 1/8	54	10 1/2
174 1/4	152 3/4	56	10 3/4
180 1/2	158 3/8	58	11 1/8
186 3/4	164	60	11 3/8
191	169 1/2	62	11 3/4

* Split stack blinds must have an even number of louvers. Stack width given is the measurement per side.

Product Information Discoveries[®] Vertical Blinds - Panogram Stacking Charts

Panogram 3 1/2" Louvers One-Way Draw Window Clearance

-		
Ordered	No. of	Stack
Width	Louvers	Back
13 1/4 - 16 3/8	4	3 3/4
16 1/2 - 19 1/2	5	4 1/8
19 5/8 - 22 5/8	6	4 1/2
22 3/4 - 25 7/8	7	5
26 - 29	8	5 1/2
29 1/8 - 32 1/8	9	6
32 1/4 - 35 1/4	10	6 3/8
35 3/8 - 38 1/2	11	6 3/4
38 5/8 - 41 5/8	12	7 1/4
41 3/4 - 44 7/8	13	7 5/8
45 - 48	14	8
48 1/8 - 51 1/8	15	8 1/2
51 1/4 - 54 1/4	16	8 7/8
54 3/8 - 57 3/8	17	9 3/8
57 1/2 - 60 5/8	18	9 3/4
60 3/4 - 63 3/4	19	10 1/4
63 7/8 - 66 7/8	20	10 5/8
67 - 70	21	11 1/8
70 1/8 - 73 1/4	22	11 1/2
73 3/8 - 76 3/8	23	12
76 1/2 - 79 1/2	24	12 3/8
79 5/8 - 82 3/4	25	12 7/8
82 7/8 - 85 7/8	26	13 1/4
86 - 89	27	13 3/4
89 1/8 - 92 1/8	28	14 1/8
92 1/4 - 95 3/8	29	14 1/2
95 1/2 - 98 1/2	30	15
98 5/8 - 101 3/4	31	15 3/8
101 7/8 - 104 7/8	32	15 7/8
105 - 108	33	16 1/4
108 1/8 - 111 1/8	34	16 3/4
111 1/4 - 114 1/4	35	17 1/8
114 3/8 - 117 1/2	36	17 5/8
117 5/8 - 120 5/8	37	18
120 3/4 - 124 7/8	38	18 1/2
125 - 127	39	19
127 1/8 - 130 1/4	40	19 3/8
130 3/8 - 133 1/4	41	19 3/4
133 3/8 - 136 3/8	42	20 1/4
136 1/2 -139 5/8	43	20 5/8
139 3/4 - 143 3/4	44	21 1/8
143 7/8 - 145 7/8	45	21 1/2
146 - 149	46	22
149 1/8 - 153 1/4	47	22 3/8
153 3/8 - 155 3/8	48	22 7/8
155 1/2 - 158 1/2	49	23 1/4
158 5/8 - 161 3/4	50	23 3/4
161 7/8 - 164 7/8	51	24 1/8
165 - 168	52	24 5/8
168 1/8 - 171 1/8	53	25
171 1/4 - 174 3/8	54	25 1/2
174 1/2 - 177 1/2	55	25 7/8
177 5/8 - 180 5/8	56	26 3/8
180 3/4 - 183 3/4	57	26 3/4
183 7/8 - 187	58	27 1/4
187 1/8 - 191	59	27 5/8

Panogram 3 1/2" Louvers Center Draw Window Clearance

Ordered	Louvers	Idler Stack	Control Stack					
Width	/ Side	/ Side	/ Side					
25 1/4 - 31 1/2	4	3 1/8	3 5/8					
31 5/8 - 37 3/4	5	3 5/8	4 1/8					
37 7/8 - 44 1/8	6	4 1/8	4 5/8					
44 1/4 - 50 3/8	7	4 1/2	5					
50 1/2 - 56 3/4	8	5	5 1/2					
56 7/8 - 63 1/8	9	5 3/8	5 7/8					
63 1/4 - 69 3/8	10	5 7/8	6 3/8					
69 1/2 - 75 3/4	11	6 1/4	6 3/4					
75 7/8 - 82	12	6 3/4	7 1/4					
82 1/8 - 88 3/8	13	7 1/8	7 5/8					
88 1/2 - 94 3/8	14	7 5/8	8 1/8					
94 1/2 - 101	15	8	8 1/2					
101 1/8 - 107 3/8	16	8 1/2	9					
107 1/2 - 113 5/8	17	8 7/8	9 3/8					
113 3/4 - 120	18	9 3/8	9 7/8					
120 1/8 - 126 1/4	19	9 3/4	10 1/4					
126 3/8 - 132 5/8	20	10 1/4	10 3/4					
132 3/4 - 138 7/8	21	10 5/8	11 1/8					
139 - 145 1/4	22	11 1/8	11 5/8					
145 3/8 - 151 1/2	23	11 1/2	12					
151 5/8 - 157 7/8	24	12	12 1/2					
158 - 164 1/4	25	12 3/8	12 7/8					
164 3/8 - 170 1/2	26	12 7/8	13 3/8					
170 5/8 - 176 7/8	27	13 1/4	13 3/4					
177 - 183 1/8	28	13 3/4	14 1/4					
183 1/4 - 189 1/2	29	14 1/8	14 5/8					
189 5/8 - 191	30	14 5/8	15 1/8					

* Split stack blinds must have an even number of louvers. Stack width given is the measurement per side.

Product Information Discoveries[®] Vertical Blinds - Pattern and Color Chart

Pattern	Color	Deck#	Pattern	Color	Deck#	Pattern	Color	Deck#	Pattern	Color	Deck#
Avenue	Brandy	T16	Embroidery	Caramel	Т9	Niagara	Chalk White	T14	Venus-S	Café	T2
	Brownstone	T16		Cream	Т9		Hazelnut	T14		Cream	T2
	Cameo	T16		Pure White	Т9		Off-White	T14		Glacier	T2
	Cream	T16		Storm	Т9		Sandstone Beig			Raindrop	T2
	Sand	T16		Taupe	Т9	NightLife	Custard	F4	Vertex	lvory1	SS12
Avenue-S	Brandy	T17	Fiji	Brick	N8		Gray Flannel	F2		Moccasin	SS12
	Brownstone	T17		Brown	N8		Wedding White			Powder	SS12
	Cameo	T17		Copper	N8	OpenWeave	Caramel	F6		Sugar Cookie	SS12
	Cream	T17		Natural	N8		Cocoa	F6		Wheat	SS12
A	Sand	T17	Frenting	White	N8		Harvest	F5	Village	Canvas	F3
Avery	lce	T4	Frontier	Buff Chestnut	N4		Iceberg	F2		Natural	F3
Damahaa	Wheat Coffee	T4 SS1			N1	Dellanda	lvory	F1 SS13	Virtuoso-S	Marble	<u>SS4</u>
Barnabas	lce			Mahogany Pecan	N4 N1	Palisade	Fog Glademist			Swan White	SS4
	lvory			Teak	N1		Powder		Motorgata	Brite White	SS4 T10
	Sand			Walnut	N1		Sugar Cookie	SS13	Watergate	Desert Beige	T10
Basic Curved	Brite White	331	Gavin	Candlelight	F4	Presley	Croissant	F3			T10
Dasic Cuiveu	Ivory		Gavin	Snow	F4	Flesley	Snow Drift	F1		lvory	
	Polar		Glacier	Black	SS8	Quaker	lvory	F4		Silvermine Gray	
	Sugar Cookie			lvory		Quarei	Mushroom	F4 F3	Watergata C	Sunset Copper Brite White	T10 T11
Berber Slub	Pebble	F1		Marble		Reflection	Harvest	F5	Watergate-S		T11 T11
Derber Slub	Stone	F1 F2		Navy		Refiection	Salt & Pepper	F5 F2		Desert Beige	T11 T11
	Winter	F2		Tan				F2		lvory	
Bollywood	Amber	N11		Terracotta		Ridgefield	SoapStone Ivory	SS7		Silvermine Gray Sunset Copper	v T11 T11
Bollywood	Buff	N11		White		Riugeneiu	Polar		Weave	Berber	F1
	Sand	N11	Greenwich	Flax			Sugar Cookie		vveave		F1
	Stone	N11	Greenwich	Parchment	F4	Sahara	Caramel			Cotton Flax	F1 F3
	Teak	N11	Grover	Parchiment	F6	Sallala	Chenille	T8	Wieker	Blonde	F3 N7
Cabaret		N2	Giovei	Stone	F5		Fawn	 T8	Wicker		
	Aspen Bleach	N2 N2	Hombre	Berber	F5		Gray	 T8		Grain	N10
	Georgia Clay	N2 N2	попріе	Flax	F3		Sterling	T8		Linen	N7
	Natural	N2 N2		Linen	F3	South Pacific	Mushroom	F6		Molasses	N10
Cabos	Sand	F3	Island Breeze	Bamboo	F6	South Facilic	Raffia	F5		Nutmeg	N10
Cabus	Shell	F3 F4	Justin	Cloud	T3		Tobacco	F5 F6	Vallouistana	Sunset	N7 F6
Cambric	Light Ivory	F4	Justin	lvory	T3	Stonegate	Crystal	T18	Yellowstone	Walnut	F0
Cambric	Magnolia	F1		Taupe	T3	Sioneyale	Gold	T18			
	Rocky Coast	F5	La Palma	Clove	N5		Off-White	T18			
	Sand	F4	La Faillia	Gold	N5		Sable	T18			
	Sandcastle	F6		Russet	N5	Strie	Cream	F3			
	Storm	F2		Sand	N5	Sille	Pearl	F4			
Castile	Fog	SS3	Lagoon	Antique	N9		Taupe	F5			
Castlie	lvory	<u> </u>	Layoon	Birch	N9	Summer Rain	Cloud				
	Powder			Khaki	N9		Oatmeal	T6			
	Sugar Cookie			Latte	N12		Sea	T6			
	White	<u></u>		Sesame	N12		Spring	T6			
Chameleon	Chocolate Chi			Wicker	N12	Sunscreen	Gray	SS10			
Onamercon	Salt & Pepper	F2	Lisbon	Almost White		ounscicen	Sugar Cookie	SS10			
	Sand	F6	LISDOIT	Capri	T5		White	SS10	0		
	Whipped Crea			Sand	T5	Text	Gravel	F2	Sheer V	ISIONS	
Crosby	Soft White	F1		Taupe	T5	Timberland	Chestnut	N6	Dettern	Color	Deek#
Crystaline	Frost	SS14		White Light		Timberiana	Maple	N6	Pattern	Color	Deck#
orystanic	lvory	SS14	Loyola-S	Buff	SS2		Natural	N6	Crystaline PVC	lvory	SV-4
Curved	Brite White	SS11	Loyola O	Doe			Pecan	N6		Frost	SV-4
	Fog			Off-White		Times Square	Candlelight	T13	Curved PVC	Brite White	SV-4
	Moccasin			Oyster		Times Oquale	Cirrus	T13		Off-White	SV-2 SV-11
	Off-White		Mont Clare	Coffee	N3		Crust	T13	Intertwine	Biscuit	SV-11 SV-3
	Polar			Pebble	N3	Townhouse	Cream	T7		Linen	SV-3
	Sugar Cookie			Red Clay	N3		Pearl	T7	New Definition		
Delfino	Ivory	SS9		Sesame	N3		Silver	T7	New Batiste	Marble	SV-1
201110	Marble			Stone	N3	-	Slate	T7		Malt	SV-1
	Parchment		Montana	Arctic Gray	T12	Urban	Tinsel	SS6		Linen	SV-1
	Soft White		montaria	Blush Beige	T12		Turkish Coffee			Snow	SV-1
Dupioni	Beige			Fawn	T12	Venus	Café	 T1	New Voile	Winter White	
Dupiolii	Tan	T15		Lannonstone		venus	Cream	 T1		Off White	SV-1
	Taupe	T15		Parchment	T12		Glacier	 T1	Whisper	Linen	SV-3
	laupe	110			112		Raindrop	 T1	Voile Chic	Glow	SV-3
							ιλαιπατύμ	11		Putty	SV-3
										Shadow	SV-3

SV-3



LAFAYETTE WARRANTY

Lafayette Venetian Blind, Inc. warrants to the original purchaser that its products, properly measured, installed and maintained in the window/door will be free from defect in materials and workmanship from the date of sale to the original purchaser for the period shown below, based upon product type.

Allure Transitional Shades	Lifetime Limited	Motorized Systems (excluding batteries)	5 years
Classic Collection Aluminum Blinds	Lifetime Limited	exception: Auto Wand, EZ Charge V 1.0	1 year
Discoveries Verticals Louvers and Track	Lifetime Limited	Auto Wand, EZ Charge V 2.0	5 years
Fidelis Composite Wood Blinds	Lifetime Limited	Parasol Cellular Shades	Lifetime Limited
Genesis Shades	Lifetime Limited	Sheer Visions Fabric	3 years
Heartland Woods	Lifetime Limited, 3 yrs Finish	Soft Fashions	3 years
Manh Truc Woven Shades	Lifetime Limited	Tenera Sheer Shadings	Lifetime Limited
Marquis Shutters	Lifetime Limited	Wonderwood Faux Wood Blinds	Lifetime Limited
		Woodland Harvest Shutters	Lifetime Limited, 3 yrs Finish

The obligation of Lafayette Venetian Blind, Inc. and its dealers is limited to repair or replacement of the internal mechanisms, components and brackets found to be defective when the product is returned to Lafayette Venetian Blind, Inc. at the expense of the original purchaser within the warranty period stated above. Repairs will be made with like or similar parts. Discontinued components or colors will be replaced with closest equivalent current product.

Operational cords on Lafayette products are warranted for 7 years from the date of purchase. All repairs and remakes will conform to current child safety requirements. If the repair or remake is outside the 7 year operational cord warranty then any costs to conform to child safety guidelines are the responsibility of the dealer. Fabric delamination is also covered within the warranty period stated above.

This warranty does NOT include any conditions caused by normal wear and tear or damages resulting from accidents, alterations, misuse, abuse, misapplication, exposure to the elements (sun damage, wind/water/moisture) and discoloration or fading over time). Failure to follow instructions for measurement, installation, cleaning or maintenance void the warranty. The product can only be used in the window/door for which it was originally purchased. Lafayette Venetian Blind, Inc. will not be liable for trip charges, measuring, disassembly, removal, reassembly or reinstallation of this product, nor for damage or loss to other property.

This warranty is exclusive and in lieu of all other obligations, liabilities, or warranties. This warranty gives you specific legal rights. You may have other rights which vary from state to state. In some states the exclusion or limitation of incidental or consequential damages may not apply.

To obtain warranty service, contact an authorized Lafayette dealer. The dealer will work with Lafayette Venetian Blind, Inc. to promptly repair or replace any defective parts or components without charge. Warranty claims must be accompanied by proof of purchase.

DISCLAIMER AND LIMITATION OF WARRANTIES AND REMEDIES

THERE ARE NO WARRANTIES WHICH EXTEND BEYOND THE DESCRIPTION ON THE FACE HEREOF.

THE WARRANTIES SET FORTH IN THIS "LAFAYETTE WARRANTY" STATEMENT ARE IN LIEU OF ALL OTHER WARRANTIES, EXPRESSED OR IMPLIED, INCLUDING WITHOUT LIMITATION ALL WARRANTIES OF MERCHANTABILITY OR FITNESS FOR A PARTICULAR PURPOSE, WHICH WARRANTIES ARE SPECIFICALLY DISCLAIMED BY LAFAYETTE VENETIAN BLIND, INC.

THE SOLE OBLIGATION OF LAFAYETTE VENETIAN BLIND, INC., AND THE SOLE REMEDY OF ANY ORIGINAL PURCHASER FOR ANY CLAIMED BREACH OF WARRANTY, DEFECT OR NONCONFORMITY OF PRODUCT (REGARDLESS OF THE NATURE OF SUCH CLAIM, AND INCLUDING CLAIMS OF BREACH OF WARRANTY, CONTRACT, NEGLIGENCE, STRICT LIABILITY, AND ALL OTHER CLAIMS) SHALL BE THE ORIGINAL PURCHASER'S RIGHT TO RETURN ANY NONCONFORMING PRODUCT TO LAFAYETTE VENETIAN BLIND, INC., IN EXCHANGE FOR REPAIR OR REPLACEMENT OF SAID PRODUCT IN ACCORDANCE WITH THE LIMITED EXPRESS WARRANTY STATED IN THIS "LAFAYETTE WARRANTY." IN NO EVENT SHALL LAFAYETTE VENETIAN BLIND, INC., BE LIABLE FOR DAMAGES, WHETHER DIRECT, CONSEQUENTIAL OR INCIDENTAL, TO ANY ORIGINAL PURCHASER OR ANY OTHER PARTY, ARISING OUT OF SALE OR USE OF PRODUCTS SOLD BY LAFAYETTE VENETIAN BLIND, INC., WITH THE LIMITED EXPRESS WARRANTIES SET FORTH IN THIS "LAFAYETTE WARRANTY" STATEMENT.

Lafayette will, at our discretion, repair or replace the window fashions product or components found to be defective. Product warranties DO NOT imply replacement of the product.

Product returned to Lafayette must comply with the Return Product Packaging Policy. Lafayette will not be responsible for removal charges, reinstallation charges or shipping costs incurred.

Find the on-line Product Registration Form at www.lafayetteinteriorfashions.com/Resources/Warranty & Registration

© 2017 Lafayette Venetian Blind, Inc., Suggested Retail Price List Discoveries and Panogram are trademarks of Lafayette Venetian Blind, Inc.