



9300 73rd Avenue North Brooklyn Park, MN 55428 Right to site. Phone: 800-547-2635 Fax: 800-317-8770

LSG6S45

STANDARD CONSTRUCTION

FRAME

6" (152) deep, 20 (1.4) gage galvanized steel.

BLADES

20 gage (1.4) galvanized steel, J-style blades (formerly "weatherproof") are positioned at 45° angle and spaced approximately 6¹¹/₁6" (170) center to center.

SCREEN

1/2" (13) mesh 19 gage (1.1) galvanized screen in removable frame. Screen adds approximately 1/2" (13) to louver depth.

FINISH

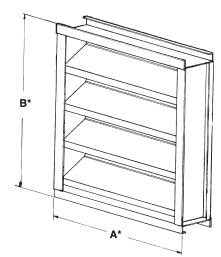
Mill.

MINIMUM SIZE

12" wide x 12" high (305 x 305).

MAXIMUM FACTORY ASSEMBLY SIZE

64 sq. ft. (6m²). Sections must fit into standard enclosed trailer 90" high x 240" deep (2286 x 6096).



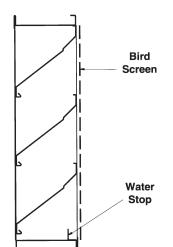
FEATURES

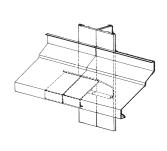
- Architecturally styled hidden mullions for attractive appearance.
- · Economical galvanized steel construction.

VARIATIONS

Variations to the basic design of this louver are available at additional cost. They include:

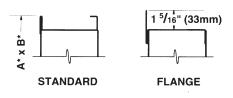
- Extended sill
- · Hinged frame
- · Front or rear security bars
- Filter racks
- · A variety of bird and insect screens
- Selection of finishes: baked enamel (modified fluropolymer), prime coat, and kynar.
- Heavier, 18 gage (1.2) and 16 gage (1.5) construction.





Architectural Style Hidden Mullion

FRAME CONSTRUCTION



Dimensions in inches, parenthesis () indicate millimeters.

Units furnished 1/4" (6) smaller than given opening dimensions.

	7.1	()			(4,74 4 4 4 5 4 4 5 4 4 4 4 4 4 4 4 4 4 4 4
TAG	QTY.	SIZE		FRAME	VARIATIONS
		A*-WIDE	B*-HIGH	FRAIVIE	VARIATIONS

JOB LOCATION

CONTRACTOR

SUGGESTED SPECIFICATION

Furnish and install louvers as hereinafter specified where shown on plans or as described in schedules. Louvers shall be stationary type entirely contained within a 6" (152) frame. Louver components (heads, jambs, sills, blades & mullions) shall be factory assembled by the louver manufacturer. Louver sizes too large for shipping shall be built up by the contractor from factory assembled louver sections to provide overall sizes required. Louver design shall incorporate structural supports required to withstand a wind load of 20 lbs. per sq. ft. (.96kPa) equivalent of a 90 mph wind - specifier may substitute any loading required).

Louvers shall be Nystrom Model LSG6S45 construction as follows:

Frame: 20 gage (.9) galvanized steel channel

Blades: 20 gage (.9) galvanized steel at 45° angle on 611/16" (170)

centers.

Screen: 1/2" mesh x 19 gage (13 x 1.1) galvanized steel in remov-

able frame.

Finish: Select finish specification from Nystroms color guide.

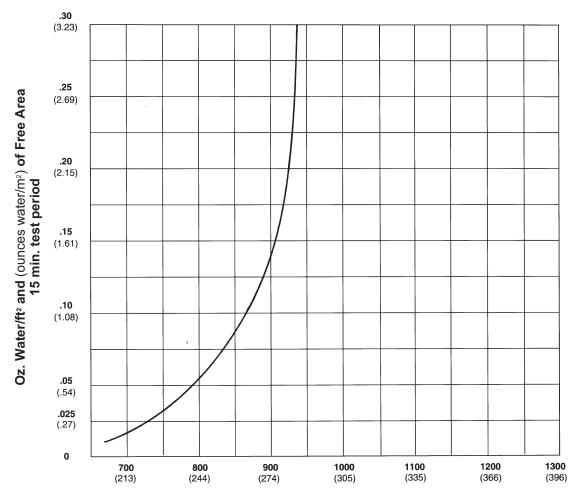
PERFORMANCE DATA

AMCA Standard 500 provides a reasonable basis for testing and rating louvers. Testing to AMCA 500 is performed under a certain set of laboratory conditions. This does not guarantee that other conditions will not occur in the actual environment where louvers must operate.

Designs should provide a reasonable safety factor for louver performance by selecting at some point below pressure drop or water penetration system requirements.

WATER PENETRATION

Test size 48" wide x 48" high (1219 x 1219)
Beginning point of water penetration at .01 oz./sq. ft. is 668 fpm (204 m/min).



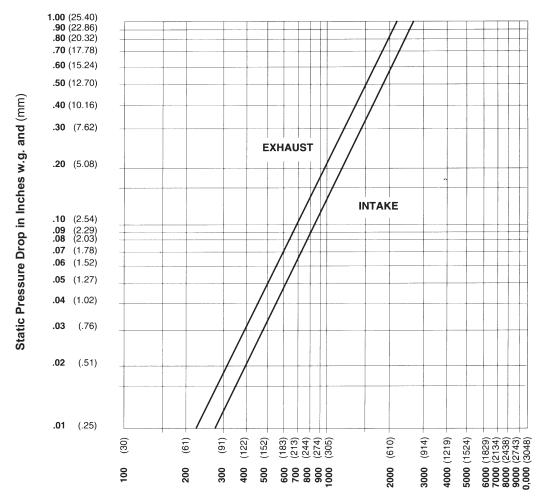
Free Area Velocity in feet and (meters) per minute Standard air .075 lb/ft³

FREE AREA GUIDE

Free Area Guide shows free area in ft² and m² for various sizes of Width – Inches and Meters

18 24 78 84 .46 .27 1.83 .15 **.91** .28 12 .40 .53 .66 .79 1.04 1.17 1.30 1.43 1.56 1.68 1.81 1.94 10 .17 .17 2.15 2.68 3.21 ..30 .83 .1.09 1.36 1.62 1.89 2.42 2.94 3.47 3.74 4.00 .46 .86 1.26 2.06 2.46 3.26 3.66 4.06 4.46 4.86 5.26 5.66 6.06 .61 2.22 3.30 30 .61 1.15 1.69 2.76 3.83 4.37 4.90 5.44 5.98 6.51 7.05 7.58 8.12 .76 .19 .68 1.00 1.17 1.66 1.82 1.98 2.48 **6.82** 2.08 36 **7.49** 2.28 8.84 9.51 10.18 1.44 2.79 4.13 4.80 2.11 3.46 5.48 6.15 8.16 .93 8.20 1.73 2.54 4.16 5.78 6.58 7.39 9.01 9.82 10.63 11.43 12.24 2.03 48 1.08 3.91 4.86 5.80 6.75 8.64 9.58 10.52 11.47 12.41 13.36 14.30 .62 **2.32** 2.06 **7.72** .33 **1.24** 54 5.56 14.20 4.48 9.88 10.96 12.04 13.12 3.40 6.64 8.80 15.28 16.36 **17.21** 5.24 60 1.39 2.61 9.91 12.34 3.83 5.04 6.26 7.48 8.69 11.12 13.56 14.77 15.99 18.42 4.50 5.61 **9.66** 2.95 66 1.55 2.90 4.25 5.61 6.96 8.31 11.02 12.37 13.72 15.07 16.43 17.78 19.13 20.48 1.68 88 4.18 3.44 8.25 72 1.84 5.05 6.64 9.85 11.45 13.05 14.66 16.26 17.86 19.46 21.06 22.67 24.27 1.83 6.91 7 40 **7.21** 2.20 78 1.99 3.73 15.90 19.38 8.95 10.68 12.42 5.47 14.16 17.64 21.12 22.85 24.59 26.33 1.96 4.85 6.44 84 2.15 4.02 11.52 13.39 17.14 19.02 20.89 22.77 26.52 5.90 15.27 24.64 28.39 8.08 5.80 8.65 90 2.30 4.31 6.32 8.34 10.35 12.36 14.37 16.38 18.39 20.40 22.41 24.42 26.43 28.44 30.45 1.93 **6.75** .70 **2.46** 8.06 8.67 4.61 13.19 8.90 11.05 15.34 17.39 19.63 21.78 23.93 26.07 28.22 30.37 32.51 1.40 4.68 2.71 4.02 5.98 6.64 7.29 7.95 8.60 9.26

PRESSURE DROP



Ratings do not include the effect of a bird screen.

Air Velocity in feet and (meters) per minute through Free Area

Height - Inches and Meters