



Cortina Stone™ Mantelpiece Collection



HISTORICAL EUROPEAN-INSPIRED MANTELPIECES

IMPECCABLY SCULPTED TO GRATIFY

THE WORLD'S MOST DISCERNING

ARCHITECTURAL PALATES







## or over a decade

Tartaruga Design has been supplying discerning homeowners and design and building professionals with the most distinctive collection of hand-sculpted mantelpieces available.

Carefully researched and impeccably crafted, our timeless designs and sculptural expertise have become the industry's benchmark for value and excellence.

An almost unlimited combination of design variations, material choices and hand finishes make each Tartaruga piece as unique as the properties and lives they have enriched.

Thank you for your consideration and allowing us to share our passion with you.

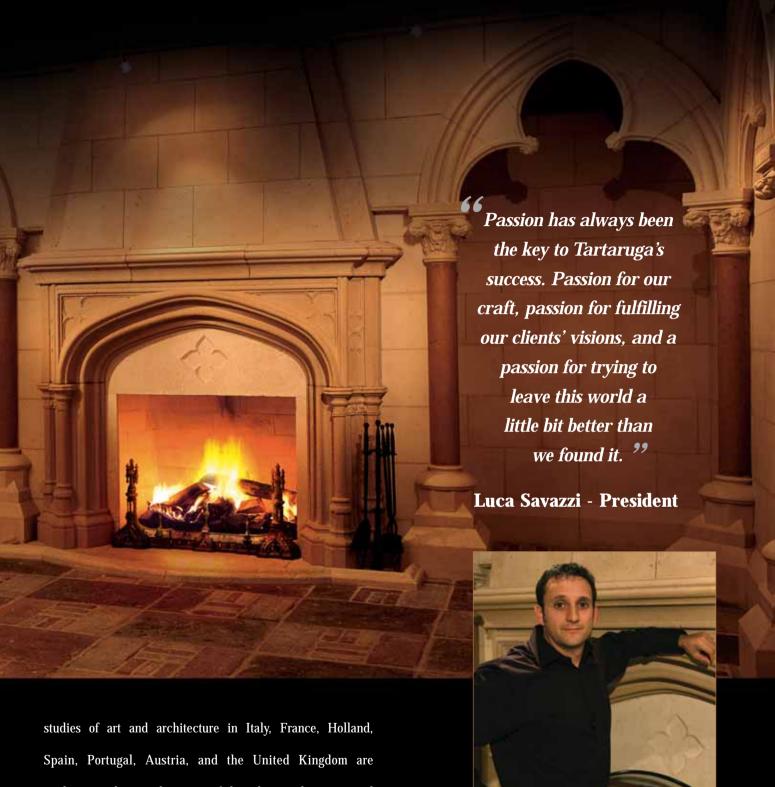




**ach** Tartaruga piece is imbued with the passion of Tartaruga's owner and founder, Luca Savazzi.

Born in Italy, Luca returns to Europe on a regular basis to expand his knowledge of architectural history and stonework.

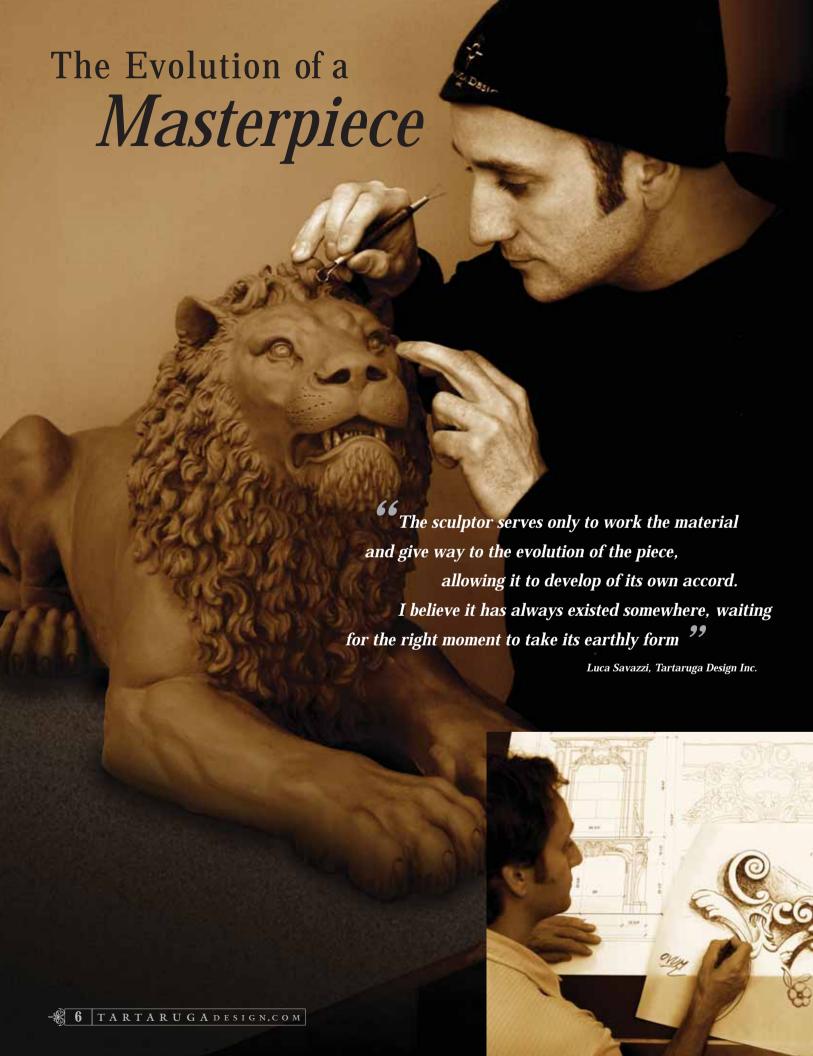
Luca has over twenty years of design and sculptural experience in bronze, stone, wood and clay. His inspirational



evident in the timelessness of his design drawings and sculptural work.

Luca Savazzi's thumbprint is evident in the many Tartaruga mantelpieces installed worldwide.

Luca Savazzi - President





Each Tartaruga piece begins with a meticulous design phase. Every project is developed through the process of refining our design sketches until the perfect blend of architectural vernacular, sculptural detailing and correct proportion has been realized.



Once the design phase is complete, each detail is transformed into a three-dimensional sculptural piece. Every standard and custom piece is hand-sculpted by our in-house craftsmen and meticulously completed by Tartaruga's founder, Luca Savazzi.

In the final stage, Tartaruga's specialized team of craftsmen hand-make each individual piece

following the master clay model as a guide. Hand-sculpted, hand-cast and hand-chased, no two pieces are ever alike.

Properly proportioned and masterfully executed, the timeless qualities of your Tartaruga mantelpiece will define your space for generations to come.








Tartaruga is proud to present you with our Cortina Stone™ Mantelpiece Collection.

The following pieces adorn some of the most cherished homes on the continent and abroad. Please keep in mind that the dimensions given can usually be adjusted to suit your specific requirements. Design components can be interchanged to form an almost limitless array of mantel combinations.

Custom work is always available. Feel free to call us. Design and pricing consultation by one of our experienced professionals is always complimentary and encouraged.





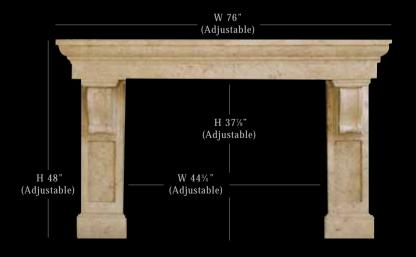






## ALEXANDER

The classical lid profiles are cleverly combined with contemporary-style corbels. This mantel is adjustable in both width and height. A tapered block overmantel (above) is also adjustable in width and height. An excellent mantel for rooms that are not period specific, but would benefit from the elegance of classical profiling.





## LATE EMPIRE

Typical period styling of Louis XVI (18th century) with scrolled jambs atop lions' claws pilasters.

## LATE GEORGIAN

A contemporary piece with Georgian detailing, including precise acanthus corbelling and urn motif on the frieze center plaque.



#### CLASSICAL NEO

Elegant reproduction of a very popular Louis XVI mantel style.

#### NORMANDY

A simple lintel atop a deeply curving simple pilaster is typical of this provincial French mantel style.





# INNES

Richly carved capitals, decorated late gothic-style pilasters, and a shallow arched firebox opening assembled in a contemporary manner make this an extremely versatile piece. Mantel, overmantel and firebox are adjustable in both width and height.







## ACANTHUS SCROLL

A contemporary, less formal piece with acanthus leaf details on the corbels and very contemporary plinth blocks.

## BEAULIEU


Floral volute center detail provides an elegant focal point for this French design, which combines typical profiling from 17th to 19th century France.



## CLASSIC

Classical detailing is apparent in this smaller scale delicate piece. Acanthus leaf details adorn the frieze and delicate side jambs reminiscent of the Louis XVI period.

# MEREWORTH




## BORDEAUX






This design was derived from an original piece discovered in Bordeaux, France. Rich sculptural detailing abounds. The motifs include urns with surrounding floral embellishments and stylized swans and dolphins on the frieze. A central cartouche with surrounding floral motif, urns and classical ornamentation adorns the secondary pediment.



# CALEDON




The heavy acanthus pilaster adds ornament while the timeless, classically profiled lintel and secondary pediment anchor the available grand scaled overmantel (below and right). Capable of overall dimensions of several stories in height. Mantel available without arched firebox surround (below).





# FRENCH PROVINCIAL






## FRENCH COUNTRY

Gentle pilasters and straight frieze give this mantel its French country simplicity.

## GOVERNOR

The delicate curving of the frieze is echoed perfectly in the cavetto profiling of the lid.







## VALBONNE


An elegant French-inspired piece. The timeless simplicity of this mantelpiece design shows equally well in both period and contemporary interiors. The optional overmantel (above) gracefully extends the mantel's height and is adjustable in height and width.














## RENAISSANCE REVIVAL

Italian Renaissance-style mantel. The frieze area is richly carved with floral relief. The lid is decorated with a lamb's tongue detail on the top shelf over a sturdy egg-and-dart profile. Features beautifully carved large scrolled acanthus leaf corbels over florally decorated jamb panels with urns at the base.

## HENRY IV

A French classic design with a linear lintel atop gentle curvaceous pilasters. This piece is formalized slightly with the addition of a crisply profiled lid slab. The overmantel with complementary profiling and square blocking is extremely versatile and is adjustable in height and width.








## BOURGES

Elegantly proportioned Regency/Rococo-style mantel. The details of both the mantel and optional overmantel (right) are stylistically typical of the Regency period (from the high Classical period of Louis XIV, culminating in the construction of Versailles and the Rococo-style of Louis XV). A serpentine shelf lays over a paneled frieze centered by a bluebell and acanthus- adorned cartouche. Bordering the cartouche is acanthus and floral decoration. The endblocks are carved with acanthus foliage over graciously scrolled side consoles.

## GRAND BOURGES

A larger version of the Bourges mantel which will accommodate larger fireboxes and complement taller ceilings than the standard Bourges.

\*Grand Bourges
Mantel (72" W x 50½" H) • Firebox (44½" W x 38" H)
Mantel with overmantel
(71¼" W x 130¾" H) adjustable





W 65¾" (\*72")









# H 264" (Adjustable)

#### GRAND DALOU

One of the sculptors who played a major role in the development of realism in the second half of the 19th century was Aime Jules Dalou (1838-1902). This mantel was developed in homage to the French sculptor. Several exceptional sculptures by Dalou can still be seen in the Paris area. From bottom to top, this is a tour de force of world-class sculpting. A left and right Pan sculpture adorns each pilaster. Acanthus leaf and egg-and-dart decorate the frieze and lid sections. Recumbent lions keep a close eye on the cherubs as they support a cartouche that is stylized with acanthus corpus and a fruit/foliage swag. Capping this piece at a possible height of over twenty feet is the elaborate cartouche with hanging swags. Shown (below) with Nero Portoro marble inserts. An interesting note: the lions' manes alone took Luca Savazzi approximately 80 hours to sculpt.







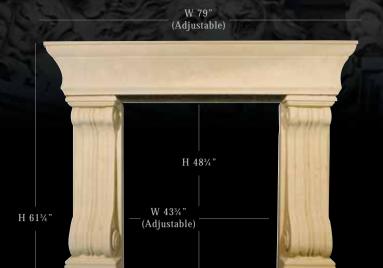


H 54½"

W 60"

H 83½"



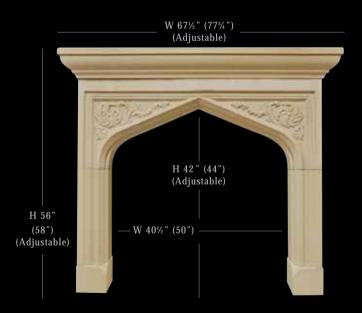







#### TIBERIUS

A contemporary piece with a deeply profiled frieze, developed from stylized classical inspiration.



#### SMALL LOUIS XV

One of the most successful mantel designs in history. Razor sharp Louis XV-style detailing gives this small version of the Versailles mantel its timeless appeal.



#### TUDOR

Textbook example of a gothic Tudor-style mantel, with peaked arch and floral motif on the spandrels.

#### VERSAILLES

Very elegant Louis XV-style design with central acanthus ornament surrounded by a generously curving front entablature.

#### TARTARUGA BUYING EXPERIENCE

artaruga prides itself on listening to and fulfilling the dreams of the homeowner. This is an investment that will provide you, your family and your friends with satisfaction for years to come.

With a few simple questions, our knowledgeable staff can quickly determine your project requirements and provide a comprehensive quotation at no charge. Factors such as room type, room scale and architectural style will be taken into account. Our staff can then make recommendations for a standard or custom modified mantel design.

Once you have decided on the perfect mantel, we will help you choose a complementary type of Cortina Stone™.

Our staff will then generate drawings for your approval and review them with you to ensure a perfect match with the design of your home.

Your project is then hand-crafted to your exact specifications.

Tartaruga design has been shipping our products fully insured worldwide since 1995.

We can also offer you a complimentary quotation on delivery and installation worldwide by our specially trained technical experts. This service is popular with our homeowners and building professionals who desire the added security of a turn-key stonework project.

We would be honored to add you to our valued list of satisfied customers. Please call today for a complimentary consultation.

Our products have been developed for a troublefree installation by any competent stone mason. Technical assistance is just a phone call away if you will be managing your own installation.





# istorically, kitchen hoods were completely utilitarian. In the affluent home,


the kitchen itself was

hidden from view and the function of the hood was simply to remove smoke from the servants' cooking area. As all levels of society began participating in and enjoying the act of food preparation, kitchens became a part of the living space in grand homes, just as they were in the average household. As a result, it became increasingly important to create an aesthetically pleasing cooking area.

Today's kitchen is one of the most beloved gathering places of the home. It is an increasingly important point of convergence for the family as they focus on creating meals and gathering for conversation. Tartaruga has contributed to the evolution of the kitchen hood and its growing importance as a key design element in the home by furnishing our clients with architecturally sympathetic hood design options. Every kitchen hood is individually custom designed to our clients' specifications.

Please refer to our website for more kitchen hood design ideas or contact us for a complimentary consultation.

#### KITCHEN HOODS





artaruga Design Inc. has been specializing in custom architectural stone sculpture in North America since 1995. Allow Tartaruga Design to use our years of historical research to take your custom project to its ultimate realization. We can assist in design inspiration, materials selection, or custom sculpting of your project.

Tartaruga has completed many projects including designing and sculpting of custom mantelpieces, architectural detailing, and commercial and residential interiors and exteriors. Our competent in-house team has formal experience in the fields of mechanical engineering, architectural technology, materials design, AutoCAD design and architectural art history.

Please call for a complimentary consultation.



INTERIOR AND EXTERIOR SCULPTURAL STONEWORK

#### OUR MATERIALS



using any of the following hand-cast Cortina Stone  $^{\text{\tiny TM}}$  finishes developed and available exclusively through Tartaruga Design Inc.

Having studied stone carving and stone casting in Europe, Tartaruga Design's founder, Luca Savazzi, redefined the ultimate historical stone casting medium. The centuries old process involves the meticulous hand working of the purest high-strength cements with carefully chosen powdered stone and natural pigments to create Tartaruga's own Cortina Stone $^{TM}$ .

Our hand casting process was developed to be historically correct in its surface texture, coloration, and patination, perfectly complementing the ultimate mantelpiece collection.

Custom stone development and color matching is also available.



## TARTARUGA'S PREMIUM STONE SELECTION

The following 'Premium Stones' are the culmination of years of studying historical European stonework. Strict casting techniques passed down by artisans over centuries and only the purest of materials yield the following rare Cortina Stone<sup>TM</sup> finishes.



#### Giallo-Rosso

Bold color and texture inspired by many visits to Northern Italy (prevalent in Vicenza and Verona). Surface texture is a polished finish.



#### Noce

Deep brown with interesting veining. Based upon the Italian Travertino Noce stone. Surface texture is a polished finish.



#### Jerusalem Gold

A creamy base with buff and yellow accents. Surface texture is a honed finish.



#### Charmot Stone

A smoother version of our French limestone with little or no pitting. Surface texture is a honed finish. The ultimate finish for showing every sculptural detail.

Our manufacturing process has been developed to give each hand-cast piece its own unique characteristics. Accompanying brochure photography and product samples must be viewed as generally indicative of the final product with some possible variation in surface texture and color.

#### TARTARUGA'S CORTINA STONE SELECTION

#### Your custom designed mantelpiece can be made for you using any of the following hand-cast

Cortina Stone™ finishes, developed and available exclusively through Tartaruga Design Inc.

#### Classico

Our cream color has been refined over the years to complement any interior. The overall feel is rustic with flat surfaces that have unique textures. Suitable for medium to large mantels.



#### French Limestone

Several stages of hand finishing beyond the Classico stone gives this material a somewhat soft, warm finish. This stone color was inspired by the châteaux of the Loire valley in France. Suitable for all mantel sizes.



#### **Botticino**

Our unique premium stone. Incomparable in its subtle variations of hues and textures. No less than six stages of handwork are required to achieve the soft polished finish with the texture of a natural travertine. Suitable for all mantel sizes.



#### Indiana Grey Limestone

Same texture as French Limestone in a grey/buff color. Especially well-suited for Tudor or gothic-style mantels. Suitable for all mantel sizes.



Our manufacturing process has been developed to give each hand-cast piece its own unique characteristics. Accompanying brochure photography and product samples must be viewed as generally indicative of the final product with some possible variation in surface texture and color.

### TARTARUGA'S PATINATED STONE SELECTION

# The following 'Patinated Stone Selection' has been created by studying the aging process of various European historical buildings. Each patina has been developed to complement its associated stone type.

#### Botticino with Patina

This stone has the appearance of centuries of Mediterranean weathering. Inspired by many visits to the palaces of Venice, Italy.



#### Charmot Stone with Patina

This stone has the appearance of the external weathering visible throughout the great cities of Europe. This soft brown patina will antiquate any piece gracefully.



# French Limestone with Patina

This stone has the appearance of the aging stones in French châteaux. Our French limestone patina greatly enhances the stone's texture and carved recesses.



#### Giallo-Rosso with Patina

Reminiscent of Juliet's balcony in Verona, Italy, where
this stone color is common. This black wax type
of patina greatly enhances detailing and
depth on any piece.



Our manufacturing process has been developed to give each hand-cast piece its own unique characteristics. Accompanying brochure photography and product samples must be viewed as generally indicative of the final product with some possible variation in surface texture and color.

#### THE HISTORY OF THE MANTELPIECE

he history of the fireplace parallels the history of mankind, from the firepit to the sculptural masterpiece. What began as a strictly utilitarian necessity became an artistic focal point to showcase a family's appreciation for the arts.

The term 'mantelpiece' is generally used today to describe the decorative material directly adjacent to, and surrounding, the firebox opening. In English, the term 'chimney' used to refer to the hearth and its surroundings. By the 18th century, the term 'chimneypiece' came into general use, and by the early 19th century, the term 'mantelpiece' came into use and is still in vogue.

Fires were initially used for heat and cooking in the center of the occupied space. Smoke was vented through a central roof opening or 'lantern'. This made much sense as the occupants could gather around the central fire for cooking and warmth. During Roman rule, the hypocaust was used for heating the homes of the wealthy. Braziers were commonplace for the heating of smaller areas.

By the 12th century in England, Norman structures were being built with a multi-storey design using wooden beams for the upper floors. Fires could not be lit in the middle of a wooden floor without dire consequences. The fireplace was moved to the exterior wall's stone construction where one could combust wood without burning down the building. The design of the fireplace was a simple masonry opening in the

exterior wall. By the 13th century, the fireplace was edging into the room to avoid an external projection in the wall. This necessitated employing a canopy structure (which was the forerunner to the overmantel) to draw smoke up a chimney.

Overmantels, which projected into the room, came in and out of fashion in Britain during the 14th and 15th centuries. However, the overmantel never seemed to lose it's appeal in Italy, France, and most of Europe. Sculpturally, mantelpiece designs remained rather simple up until the 16th century, when the surrounding stone area of the fireplace was used as an opportunity to embellish a room. The 16th century gave us the Tudor-style mantelpiece, while the Italian Renaissance began to have an effect on mantelpiece design in Italy and abroad.


The stylistic changes in mantelpiece design over the following centuries are a reflection of the history of fine art. Many of the world's great sculptors used the mantelpiece as a showcase for their craft. Always a focal point, the mantelpiece became an opportunity to create a masterpiece of the architectural vernacular and the artistic styling of the day.

Tartaruga Design has been reviving the sculptural heritage of centuries past. Meticulous detailing and period-correct profiling give your unique Tartaruga piece its distinctive character. For over a decade, our mantelpieces have been a source of inspiration for mantel designers and sculptors the world over.




Look for the embedded TARTARUGA coin.

It is your guarantee that you have purchased a work of art that will be appreciated for generations.



#### MANTELS & OVERMANTELS







HISTORICAL EUROPEAN-INSPIRED MANTELPIECES

IMPECCABLY SCULPTED TO GRATIFY

THE WORLD'S MOST DISCERNING

ARCHITECTURAL PALATES





EVERY YEAR, TARTARUGA DESIGN DONATES A PORTION
OF THEIR PROCEEDS TO CHARITIES BENEFITING ANIMALS AND
THE EARTH. THANK YOU FOR YOUR PATRONAGE.



TORONTO • ONTARIO • CANADA
TEL 1.877.762.0418 • FAX 1.877.762.0230
INFO@TARTARUGADESIGN.COM • WWW.TARTARUGADESIGN.COM

 $^{\odot}2007$  tartaruga design inc. \$10 printed in canad